NEW ASYMPTOTICS APPLIED TO FUNCTIONAL COEFFICIENT REGRESSION AND CLIMATE SENSITIVITY ANALYSIS

By

Qiying Wang, Peter C. B. Phillips and Ying Wang

June 2023

COWLES FOUNDATION DISCUSSION PAPER NO. 2365



COWLES FOUNDATION FOR RESEARCH IN ECONOMICS

YALE UNIVERSITY Box 208281 New Haven, Connecticut 06520-8281

http://cowles.yale.edu/

New asymptotics applied to functional coefficient regression and climate sensitivity analysis^{*}

Qiying Wang[†], Peter C. B. Phillips^{††} and Ying Wang^{†††}

[†]University of Sydney

 †† Yale University, University of Auckland, Singapore Management University ††† Renmin University of China

June 4, 2023

Abstract

A general asymptotic theory is established for sample cross moments of nonstationary time series, allowing for long range dependence and local unit roots. The theory provides a substantial extension of earlier results on nonparametric regression that include nearcointegrated nonparametric regression as well as spurious nonparametric regression. Many new models are covered by the limit theory, among which are functional coefficient regressions in which both regressors and the functional covariate are nonstationary. Simulations show finite sample performance matching well with the asymptotic theory and having broad relevance to applications, while revealing how dual nonstationarity in regressors and covariates raises sensitivity to bandwidth choice and the impact of dimensionality in nonparametric regression. An empirical example is provided involving climate data regression to assess Earth's climate sensitivity to CO_2 , where nonstationarity is a prominent feature of both the regressors and covariates in the model. This application is the first rigorous empirical analysis to assess nonlinear impacts of CO_2 on Earth's climate.

JEL Classification: C13, C22.

Key words and phrases: Climate sensitivity, cointegration, functional coefficient, nonlinear regression, nonstationarity, spurious regression.

1 Introduction

In time series econometrics a key element in the asymptotics for nonstationary regression was the development of limit theory for the sample moments and cross moments of nonstationary processes. This development was largely completed by the mid 1990s enabling a full understanding of estimation and testing in linear regression with integrated and fractionally integrated time series, covering both cointegrated and spurious model specifications. A much wider class

^{*}Phillips acknowledges research support from the NSF (Grant No. SES 18-50860) and a Kelly Fellowship at the University of Auckland. Ying Wang acknowledges the research support from the National Natural Science Foundation of China (Grant No.72103197).

of econometric applications involves nonparametric and semiparametric regressions. But these models present more substantial difficulties in the development of asymptotic theory. Early foundational research addressing some of these complexities appeared in Park and Phillips (1999, 2000, 2001), Karlsen and Tjstheim (2001), and Ptscher (2004); and later work on nonparametric cointegrated regression includes Wang and Phillips (2009a,b, 2016), Phillips (2009), Phillips et al. (2017), and Wang et al. (2021).

To encompass a wide class of econometric applications a long desired and necessary objective in the development of nonparametric regression asymptotics is a general local limit theory for statistics that take the following sample cross moment form

$$S_n = \frac{c_n}{n} \sum_{k=1}^n g(Y_{nk}) f(c_n X_{nk}), \qquad (1.1)$$

involving two nonstationary standardized arrays X_{nk} and Y_{nk} , a continuous function $g(\cdot)$ and a function $f(\cdot)$ that includes kernels of the type commonly used in nonparametrics. Sample moments such as (1.1) play a central role in large proportion of econometric estimation and inference. An important aspect of the generality in (1.1) is the presence of two numerical sequences: a sample size $n \to \infty$ and a bandwidth related sequence $c_n \to \infty$ for which $c_n/n \to 0$. These features are essential for full asymptotic analysis of the sample covariance functional in (1.1). The arrays X_{nk} and Y_{nk} that appear in this functional are suitably standardized time series for which the weak convergence

$$\left(Y_{[nt]}, X_{[nt]}\right) \Rightarrow \left(Y_t, X_t\right) \tag{1.2}$$

holds on the Skorohod space $D_{R^2}[0,1]$.

Asymptotic theory of S_n in this general form was first considered in Phillips (2009), where the theory essentially required independence between the time series X_{nk} and Y_{nk} , so there was no linkage between the variables. That work was primarily relevant to the study of spurious nonparametric regression and the analysis therein extended earlier work on linear spurious regression (Phillips, 1986), showing that all of the main asymptotic features of spurious regression coefficients, tests and diagnostics carried over to the nonparametric case upon adjustment of convergence and divergence rates to take account of the nonparametric nature of the regression. In more recent work, Wang et al. (2021) investigated the asymptotics of S_n allowing for an explicit linkage between the variables. Their work considered the situation where X_{nk} is close to being linearly cointegrated with Y_{nk} with an asymptotically constant coefficient and a stationary shift subject to an asymptotically negligible error. The present paper contributes to this past body of research by providing a general framework that encompasses all these models as well as various new models and intermediate formulations, thereby providing a unified theory for use in econometric work involving nonparametric regressions of many different types. Our analysis assumes that the process Y_{nk} is scalar, but extensions to the vector case follow directly and are therefore not detailed. Further, in addition to (1.1), limit distribution theory in nonparametric regression typically also requires treatment of sample covariance statistics of the form

$$M_n = \left(\frac{c_n}{n}\right)^{1/2} \sum_{k=1}^n g(Y_{nk}) f(c_n X_{nk}) u_k, \qquad (1.3)$$

where u_k is conditioned so that M_n has a martingale structure. The asymptotics for (1.3) are straightforward using Wang (2014)'s extended martingale central limit theorem once the asymptotic theory and weak convergence of S_n itself is established. The important element in that limit theorem is its use of weak convergence rather than convergence in probability of the sample moment (1.1). A limit distribution theory for more general versions of M_n that are useful in practical work is given in Theorem 3.2 below. Some regression model implementations of that theory that reveal its generality are given in Section 4.

With results for the covariance functionals (1.1) and (1.3) in hand, the limit theory for nonparametric and semiparametric regression statistics follows in a straightforward manner, as shown later in the paper. The limit theory also applies to spurious nonparametric regression, extending Phillips (2009), and various semiparametric functional coefficient models for time series (Gao and Phillips, 2013; Sun et al., 2013; Tu and Wang, 2022; Phillips and Wang, 2023) and panel regressions (Phillips and Wang, 2022).

The remainder of the paper proceeds as follows. Assumptions and preliminary results are given in Section 2. Section 3 gives the main result. Sections 4, 5 and 6 provide applications, simulations and empirics. Our climate data application is, to the best of our knowledge, the first nonparametric statistical analysis to assess potential nonlinear impacts of CO_2 on Earth's climate sensitivity. Proofs are in Section 8.

Throughout the paper, we use conventional notation except explicitly mentioned. For $x = (x_{ij})_{1 \le i \le m, 1 \le j \le k}$, $||x|| = \sum_{i=1}^{m} \sum_{j=1}^{k} |x_{ij}|$. $(n, K)_{seq} \to \infty$ denotes that $n \to \infty$ followed by $K \to \infty$. A^T denotes the transpose of a vector or matrix A. We denote constants by $C, C_1, ...,$, which may differ at each appearance.

2 Assumptions and preliminaries

Let $\lambda_i = (\epsilon_i, \eta_{i1}, ..., \eta_{id}), i \in \mathbb{Z}$, be a sequence of iid random vectors on $R \times R^d$ for some integer $d \ge 1$ with $\mathbb{E}\epsilon_0 = 0$, $\mathbb{E}\epsilon_0^2 = 1$ and $\mathbb{E}(\epsilon_0\eta_{0k}) = \gamma_k, k = 1, ..., d$. Let $\xi_j = \sum_{k=0}^{\infty} \phi_k \epsilon_{j-k}, j \ge 1$, be a linear process whose coefficients $\phi_k, k \ge 0$, satisfy one of the following conditions:

LM. $\phi_k \sim k^{-\mu} a(k)$, where $1/2 < \mu < 1$ and a(k) is a function slowly varying at ∞ .

SM.
$$\sum_{k=0}^{\infty} |\phi_k| < \infty$$
 and $\phi \equiv \sum_{k=0}^{\infty} \phi_k \neq 0$.

Suppose that $\limsup_{t\to\infty} t^{\delta} |\mathbb{E}e^{it\epsilon_0}| < \infty$ for some $\delta > 0$ throughout this paper. This distributional smooth condition on ϵ_0 is required to establish the convergence to local time for a partial sum process of ξ_j , as seen in the proof of the main result. To establish asymptotic theory for S_n , and later S_{1n} in (3.5), the following assumptions on $X_{nk}, Y_{nk}, u_k, g(x)$ and K(x) are employed.

A1 $X_{nk} = x_k/d_n$ where $x_k = \rho_n x_{k-1} + \xi_k$ with $\rho_n = 1 - \tau n^{-1}$ for some $\tau \ge 0$, $x_0 = o_P(\sqrt{n})$ and $d_n^2 = \mathbb{E}(\sum_{k=1}^n \xi_k)^2$;

A2 $Y_{nk} = y_k/d_{yn}$ where $d_{yn}^2 = var(y_n) \rightarrow \infty$ and, on $D_{R^3}[0, 1]$,

$$\left(\frac{1}{\sqrt{n}}\sum_{i=1}^{\lfloor nt \rfloor}\epsilon_{-i}, \ \frac{1}{\sqrt{n}}\sum_{i=1}^{\lfloor nt \rfloor}\epsilon_{i}, \ Y_{n,\lfloor nt \rfloor}\right) \quad \Rightarrow \quad \left(B_{-t}, \ B_{t}, \ Y_{t}\right),$$

where $\{Y_t\}_{t\geq 0}$ is a path continuous Gaussian process, $\{B_t\}_{t\geq 0}$ is a standard Brownian motion and $\{B_{-t}\}_{t\geq 0}$ is an independent copy of $\{B_t\}_{t\geq 0}$.

- A3 (i) g(x) is a continuous function on R;
 - (ii) f(x) is a real function on R satisfying $\int_{-\infty}^{\infty} (|f(x)| + f^2(x)) dx < \infty$.
- A4 $\{u_k, \mathcal{F}_k\}_{k\geq 1}$ forms a martingale difference with $\sigma_k^2 = \mathbb{E}(u_k^2 \mid \mathcal{F}_{k-1}) \rightarrow_{a.s.} \sigma^2 > 0$ as $k \rightarrow \infty$, and $\sup_{k\geq 1} \mathbb{E}[|u_k|^2 I(|u_k| \geq K) \mid \mathcal{F}_{k-1}] < \infty$, as $K \rightarrow \infty$, where \mathcal{F}_k is an σ -field generated by $u_k, u_{k-1}, ..., u_1; y_{k+1}, y_k, ..., y_1; \lambda_{k+1}, \lambda_k,$

A1 allows for the nearly integrated process x_k to be generated either from short memory (under **SM**) or long memory (under **LM**) innovations, giving a general framework for practical work. It is well-known that

$$d_n^2 = \mathbb{E} |\sum_{k=1}^n \xi_k|^2 \sim \begin{cases} c_\mu n^{3-2\mu} a^2(n), & \text{under } \mathbf{LM}, \\ \phi^2 n, & \text{under } \mathbf{SM}, \end{cases}$$
(2.1)

where c_{μ} is a constant – see, e.g., Wang et al. (2003). Since a(k) is slowly varying at infinity, it is readily seen that, for all $k \leq n$ and n sufficiently large,

$$C_1 (k/n)^{1-\delta} \le d_k/d_n \le C_2 (k/n)^{1/2},$$
(2.2)

for some $\mu - 1/2 > \delta > 0$, where $C_1 > 0$ and $C_2 > 0$ are two absolute constants.

A2 is a minor requirement on Y_{nk} and the innovations ϵ_k that generate X_{nk} , which is close to being necessary for the derivation of asymptotics of S_n when X_{nk} has a linear structure of the type given in A1. No restrictions are imposed between the limit processes Y_t and B_t (B_{-t}) , indicating that many types of potential linkages between X_{nk} and Y_{nk} are allowed. In particular, a simple sufficient condition for A2 is the following A2':

- **A2'** $Y_{nk} = \frac{1}{\sqrt{n}} \sum_{s=1}^{k} \alpha^T v_s$, where $\alpha = (\alpha_1, \alpha_2, ..., \alpha_{d_v})^T \in \mathbb{R}^{d_v}$ and $v_s = (v_{s1}, ..., v_{sd_v})^T$ is a linear d_v -vector process with $d_v \leq d$ satisfying the following conditions:
 - (i) $v_s = \sum_{l=0}^{\infty} \Psi_l \eta_{s-l}$ with $d_v \times d$ coefficient matrices Ψ_l satisfying $\sum_{l=0}^{\infty} l^{1/2} ||\Psi_l|| < \infty$ with matrix norm $||\cdot||$ and $\Psi := \sum_{l=0}^{\infty} \Psi_l$ of full rank d_v ;
- (ii) $\mathbb{E}||\eta_1||^2 < \infty$ where $\eta_j = (\eta_{j1}, ..., \eta_{jd})$ and $\mathbb{E}(\eta_1 \eta'_1) = \Omega = (\omega_{ij})_{i,j=1,...,d}$ is a positive definite matrix.

Indeed, by A2'(ii), we have

$$\left(\frac{1}{\sqrt{n}}\sum_{i=1}^{\lfloor nt \rfloor}\epsilon_{-i}, \ \frac{1}{\sqrt{n}}\sum_{i=1}^{\lfloor nt \rfloor}\epsilon_{i}, \ \frac{1}{\sqrt{n}}\sum_{j=1}^{\lfloor nt \rfloor}\eta_{j}\right) \Rightarrow Z_{t} := (B_{-t}, B_{t}, \Lambda_{t}), \tag{2.3}$$

where $Z = \{Z_t\}_{t\geq 0}$ is a 2 + d-dimensional Gaussian process with mean zero, independent increments and covariance matrix $\Omega_t = t \begin{pmatrix} 1 & 0 & 0 \\ 0 & 1 & \gamma^T \\ 0 & \gamma & \Omega \end{pmatrix}$, recalling that $\gamma = (\gamma_1, ..., \gamma_d)^T$ with $\gamma_k = E(\epsilon_0 \eta_{0k})$. Therefore, it follows from **A2'**(i) and Phillips and Solo (1992) that $Y_{nk} = \alpha^T \Psi \frac{1}{\sqrt{n}} \sum_{j=1}^k \eta_j + o_P(1)$ and, on $D_{R^3}[0, 1]$,

$$\left(\frac{1}{\sqrt{n}}\sum_{i=1}^{\lfloor nt \rfloor}\epsilon_{-i}, \ \frac{1}{\sqrt{n}}\sum_{i=1}^{\lfloor nt \rfloor}\epsilon_{i}, \ Y_{n,[nt]}\right) \quad \Rightarrow \quad Z_{t} := (B_{-t}, B_{t}, \alpha^{T}\Psi\Lambda_{t}), \tag{2.4}$$

with $Y_t = \alpha^T \Psi \Lambda_t$.

We further mention that A2, together with standard functional limit theory [see Buchmann and Chan (2007) or Theorem 2.21 of Wang (2015) with a minor modification], implies the joint convergence

$$\left(\frac{1}{\sqrt{n}}\sum_{i=1}^{\lfloor nt \rfloor} \epsilon_{-i}, \ \frac{1}{\sqrt{n}}\sum_{i=1}^{\lfloor nt \rfloor} \epsilon_{i}, \ X_{n, \lfloor nt \rfloor}, \ Y_{n, \lfloor nt \rfloor}\right)$$

$$\Rightarrow (B_{-t}, B_t, X_t, Y_t), \tag{2.5}$$

on $D_{\mathbb{R}^4}[0,\infty)$, where X_t is defined by

$$X_t = \widetilde{F}(t) + \tau \int_0^t e^{-\tau(t-s)} \widetilde{F}(s) ds$$

with $\tilde{F}_t = \begin{cases} F_{3/2-\mu}(t), & \text{under } \mathbf{LM} \\ F_{1/2}(t), & \text{under } \mathbf{SM} \end{cases}$, where F_H is a fractional Brownian motion with representation

$$F_H(t) = \kappa_H \int_{-\infty}^t (t-u)_+^{H-1/2} - (-u)_+^{H-1/2} dB_u,$$

where we use the notation $a_{+} = \max\{a, 0\}$ and κ_{H} is a standardizing constant so that $\mathbb{E}F_{H}^{2}(1) =$ 1. The diffusion X_{t} is a fractional Ornstein-Uhlenbeck process having continuous local time $L_{X}(s, x)$ defined by

$$L_X(s,x) = \lim_{\epsilon \to 0} \frac{1}{2\epsilon} \int_0^s I(|X_t - x| \le \epsilon) dt.$$

When A3 (i) holds (i.e., g(t) is a continuous function), the following integral exists:

$$S(x) := \int_0^1 g(Y_s) L_X(ds, x), \qquad (2.6)$$

which is involved in the limit distributions of S_n and M_n . A3 (ii) is quite weak and close to being necessary for the asymptotic theory of S_n and M_n given in next section, which was originally used in Wang and Phillips (2009a) in case that g(x) = 1. A4 ensures that M_n has a martingale structure, which is standard in literature.

3 Main results

We start with the following theorem and some extensions which are subsequently used in the asymptotic analysis of sample covariance statistics that are useful in applications.

Theorem 3.1. Suppose A1-A3 hold. Then, for any $c_n \to \infty$ and $c_n/n \to 0$, we have

$$S_n = \frac{c_n}{n} \sum_{k=1}^n g(Y_{nk}) f(c_n X_{nk}) \quad \to_D \quad \mathbb{S} = S(0) \int_{-\infty}^\infty f(t) dt, \tag{3.1}$$

and the following joint convergence also holds:

$$\left(\frac{1}{\sqrt{n}}\sum_{i=1}^{\lfloor nt \rfloor}\epsilon_{i}, \frac{1}{\sqrt{n}}\sum_{i=1}^{\lfloor nt \rfloor}\epsilon_{-i}, X_{n,[nt]}, Y_{n,[nt]}, S_{n}\right) \Rightarrow (B_{t}, B_{-t}, X_{t}, Y_{t}, \mathbb{S}).$$
(3.2)

Remark 3.1. When g(x) = 1, Theorem 3.1 reduces to Theorem 2.1 of Wang and Phillips (2009a). In comparison with the later paper, our condition on X_{nk} is slightly stronger but more direct for practical applications. As it is well known in the literature, the condition $c_n \to \infty$ is necessary for a limit result such as (3.1). Indeed, if $c_n = 1$, the limit distribution of S_n is a standard stochastic integral, namely

$$\frac{1}{n}\sum_{k=1}^{n}g(Y_{nk})f(X_{nk}) \rightarrow_{D} \int_{0}^{1}g(Y_{t})f(X_{t})dt$$

$$= \int_{-\infty}^{\infty}f(s)\int_{0}^{1}g(Y_{t})L_{X}(dt,s)ds \neq S(0)\int_{-\infty}^{\infty}f(s)ds. \quad (3.3)$$

As shown in Wang and Phillips (2009a), some simple sequential limit arguments help to reveal the nature of these differences. Start by rewriting the average S_n so that it is indexed by twin sequences c_m and n defining $S_{m,n} = \frac{c_m}{n} \sum_{k=1}^n g(Y_{nk}) f(c_m X_{nk})$ and noting that $S_{m,n} = S_n$ when m = n. If we hold c_m fixed as $n \to \infty$, then standard limit theory leads to the following limit behavior

$$S_{m,n} \rightarrow_D c_m \int_{-\infty}^{\infty} f(c_m s) \int_0^1 g(Y_t) L_X(dt, s) ds$$

=
$$\int_{-\infty}^{\infty} f(s) \int_0^1 g(Y_t) L_X(dt, s/c_m) ds := S_{m,\infty}.$$
 (3.4)

Clearly, $S_{m,\infty} \to_{a.s.} \int_0^1 g(Y_t) L_X(dt, 0) \int_{-\infty}^{\infty} f(s) ds = S(0) \int_{-\infty}^{\infty} f(s) ds$ when $c_m \to \infty$ as $m \to \infty$, so that (3.1) may be regarded as a limiting version of (3.4). The goal and the technical difficulty is to turn this sequential argument as $n \to \infty$, followed by $m \to \infty$, into a joint limit argument so that c_n may play an active role as a bandwidth parameter in density estimation and kernel regression.

Theorem 3.1 may be extended by allowing S_n to include certain stationary variables. Indeed, by setting

$$S_{1n} = \frac{c_n}{n} \sum_{k=1}^n g(Y_{nk}) f_1(c_n X_{nk}, \lambda_k, \cdots, \lambda_{k-m}), \qquad (3.5)$$

where $m \ge 0$ is an integer and $f_1(\cdot, \cdot)$ has well defined real functions in each component, we have the following corollary.

Corollary 3.1. Suppose A1-A2 and A3(i) hold. Suppose that

- **A5.** (i) for any $x \in R$ and $y \in R^{2(m+1)}$ and for some $\beta > 0$, $|f_1(x,y)| \leq T(x)(1+||y||^{\beta})$, where T(x) is a bounded and integrable function;
 - (ii) $E||\lambda_0||^{2\wedge(2\beta)} < \infty.$

Then, for any $c_n \to \infty$ satisfying $c_n/n \to 0$, we have

$$\left(\frac{1}{\sqrt{n}}\sum_{k=1}^{[nt]}\epsilon_k, \ \frac{1}{\sqrt{n}}\sum_{k=1}^{[nt]}\epsilon_{-k}, \ X_{n,[nt]}, \ Y_{n,[nt]}, \ S_{1n}\right)$$

$$\Rightarrow \left(B_t, \ B_{-t}, \ X_t, \ Y_t, \ \mathbb{S}_1\right)$$
(3.6)

on $D_{R^4}[0,\infty)$, where $\mathbb{S}_1 = S(0) \int_{-\infty}^{\infty} \tilde{f}_1(x) dx$ with $\tilde{f}_1(x) = \mathbb{E}f_1(x,\lambda_m,...,\lambda_0)$.

Remark 3.2. The proof of Corollary 3.1 involves demonstrating negligibility of the residual difference

$$R_n = \frac{c_n}{n} \sum_{k=1}^n g(Y_{nk}) \big[f_1 \big(c_n \, X_{nk}, \lambda_k, ..., \lambda_{k-m} \big) - \tilde{f}_1 (c_n \, X_{nk}) \big].$$

Using similar ideas, a further extension of this result is possible, along the lines of Theorem 4.1 in Wang et al. (2021), in which $f_1(c_n X_{nk}, \lambda_k, ..., \lambda_{k-m})$ in (3.5) is replaced by $f_1(c_n X_{nk}, \lambda_k)$ in which λ_k is a linear process and $f_1(x, y)$ satisfies certain smoothness conditions. Since this extension only involves some complicated additional calculations rather than new ideas, the details are omitted.

Remark 3.3. In a sequence of papers, Wang and Phillips (2009b, 2011, 2022) developed asymptotics of sample covariances such as $(n/c_n)^{1/2}S_n$ or $(n/c_n)^{1/2}S_{1n}$ when g(x) = 1 in the 'zero energy' case where $\int_{-\infty}^{\infty} f(x)dx = 0$ or $\int_{-\infty}^{\infty} \tilde{f}_1(x)dx = 0$. The proofs in those papers are technical and involve considerable care in the use of the zero energy nature of the functions. However, in the proof of Theorem 3.1 (and similarly for Corollary 3.1), the key idea is a block decomposition of the form in (8.7), where the estimation of a particular remainder term $S_{1,n\epsilon}$ depends on values of $|f(X_{nk})|$ rather than $f(X_{nk})$ due to the involvement of the nonstationary time series Y_{nk} , so that the advantages of a zero energy condition in obtaining sharp results are lost. Except for some special situations (e.g., where a martingale structure is imposed) as shown in Theorem 3.2 below, it is unclear how to bridge these different techniques at present. So a completely general analysis of the zero energy case is left for future work.

3.1 Asymptotics for sample covariance statistics

Regression applications often require limit theory for sample covariance statistics M_n and M_{1n} of the following form

$$M_{n} = \left(\frac{c_{n}}{n}\right)^{1/2} \sum_{k=1}^{n} g(Y_{nk}) f\left[c_{n}(X_{nk} + c'_{n}x)\right] u_{k},$$

$$M_{1n} = \left(\frac{c_{n}}{n}\right)^{1/2} \sum_{k=1}^{n} g(Y_{nk}) f_{1}\left[c_{n}\left(X_{nk} + c'_{n}x\right), \lambda_{k}, ..., \lambda_{k-m}\right] u_{k},$$

where x is fixed and the constant sequence $c'_n \to 0$ or $c'_n = 1$. Using Theorem 3.1 and Corollary 3.1, together with the extended martingale limit theorem given in Wang (2014), we obtain the second main result.

Theorem 3.2. If A1, A2', A3(i) and A4 hold, and if f(x) is a bounded integrable real function, then

$$(\widetilde{S}_n, M_n) \to_D (\widetilde{\mathbb{S}}, \sigma \widetilde{\mathbb{S}}^{1/2} \mathbb{N}),$$
 (3.7)

for any $c_n \to \infty$ and $c_n/n \to 0$, where $\widetilde{S}_n = \frac{c_n}{n} \sum_{k=1}^n g^2(Y_{nk}) f^2 [c_n(X_{nk} + c'_n x)]$,

$$\widetilde{\mathbb{S}} = \int_0^1 g^2(Y_s) L_X(ds, x') \int_{-\infty}^\infty f^2(t) dt \quad with \quad x' = \begin{cases} 0, & \text{if } c'_n \to 0, \\ x, & \text{if } c'_n = 1, \end{cases}$$

and \mathbb{N} is a standard normal variate independent of $X = \{X_t\}_{t \ge 0}$ and $Y = \{Y_t\}_{t \ge 0}$.

Similarly, if in addition to A1, A2', A3(i), A4 and A5(i), $E||\lambda_0||^{4\beta+2} < \infty$, and $f_1(x)$ is a bounded integrable real function, then

$$(\widetilde{S}_{1n}, M_{1n}) \to_D (\widetilde{\mathbb{S}}_1, \sigma \widetilde{\mathbb{S}}_1^{1/2} \mathbb{N}),$$
 (3.8)

for any $c_n \to \infty$ and $c_n/n \to 0$, where

$$\widetilde{S}_{1n} = \frac{c_n}{n} \sum_{k=1}^n g^2(Y_{nk}) f_1^2 [c_n(X_{nk} + c'_n x), \lambda_k, ..., \lambda_{k-m}],$$

and

$$\widetilde{\mathbb{S}}_1 = \int_0^1 g^2(Y_s) L_X(ds, x') \int_{-\infty}^\infty \mathbb{E} f_1^2(x, \lambda_m, \dots, \lambda_0) dx, \text{ with } x' = \begin{cases} 0, & \text{if } c'_n \to 0\\ x, & \text{if } c'_n = 1 \end{cases}$$

Remark 3.4. Theorem 3.2 imposes a martingale structure on M_n and M_{1n} , a condition that is common in regression contexts particularly predictive regression, and it seems difficult to extend in the present general sample covariance context, at least using presently available techniques. Indeed, even when $u_k = \epsilon_k$ so that M_n and M_{1n} both lead to endogeneity (as in the much simpler framework of Wang and Phillips (2009b) where g(x) = 1) it is unclear at present how to establish the limit theory of M_n and M_{1n} with general $g(x) \neq 1$, as explained in Remark 3.3.

Remark 3.5. Theorem 3.2 uses $\mathbf{A2'}$ to assist in proving asymptotic normality but this condition can be relaxed. For instance, Theorem 3.2 still holds only if y_k satisfies $\mathbf{A2}$ with $y_k = l(\lambda_k, \lambda_{k-1}, ...)$ where l(...) is a well-defined measurable function of its components. The proof is similar to that of Theorem 3.2 by verifying the condition of Wang (2014)'s extended martingale central limit theorem, and hence the details are omitted.

4 Regression Applications

Nonlinear cointegrating regressions with functional coefficients were introduced in Xiao (2009) and Cai et al. (2009), where the authors suggested a model of the form

$$z_k = y_k^T \beta(x_k) + u_k, \tag{4.1}$$

in which x_k, z_k and u_k are all scalars, $y_k = (y_{k1}, \dots, y_{kq})^T$ is of dimension q that will be specified later, $\beta(\cdot)$ is a $q \times 1$ vector of unknown smooth functions defined on \mathbb{R} and A^T denotes the transpose of a vector or matrix A. Xiao (2009) dealt with the case where the functional covariate x_k in (4.1) is stationary; Cai et al. (2009) restricted the model to cases where either the functional covariate x_k in (4.1) or the regressor y_k is stationary.

Extensions of the model (4.1) to cases where both x_k and y_k are nonstationary are much more complex but also have extremely relevant empirical applications such as the climate sensitivity implementation of our methods in Section 6, where nonstationary regressors and covariates can normally be expected. The required limit theory for these extensions is given in the present section.

Some related versions of the model (4.1) can be found in Gao and Phillips (2013), Li et al. (2017), Hirukawa and Sakudo (2018) and Tu and Wang (2019, 2020). Further recent developments can be found in Tu and Wang (2022), Phillips and Wang (2023), Liang et al. (2023), and in a panel regression context by Phillips and Wang (2022). Phillips and Wang (2023) provided a correction to the limit theory in the previous nonstationary kernel regression literature, showing that conventional bias terms can influence both the asymptotic variance and the optimal convergence rate in functional coefficient nonstationary regression.

We develop a general limit theory of estimation and inference in model (4.1) for the local level kernel estimator $\hat{\beta}_n(x)$ of $\beta(x)$ defined by

$$\widehat{\beta}_{n}(x) = \arg\min_{\beta} \sum_{k=1}^{n} [z_{k} - y_{k}^{T}\beta]^{2} K\left(\frac{x_{k} - x}{h}\right)$$
$$= \left[\sum_{k=1}^{n} y_{k} y_{k}^{T} K\left(\frac{x_{k} - x}{h}\right)\right]^{-1} \sum_{k=1}^{n} y_{k} z_{k} K\left(\frac{x_{k} - x}{h}\right), \qquad (4.2)$$

where K(x) is a nonnegative real kernel function and the bandwidth parameter $h \equiv h_n \to 0$ as $n \to \infty$. The results in Section 3 are used here to accommodate dual nonstationarity where both regressors y_t and covariate x_t are nonstationary time series. For the same model and improved estimation of $\beta(x)$ this section also considers local linear estimation and provides asymptotics under additional restrictions between x_k and y_k .

To avoid additional complexity, except where explicitly mentioned, we employ in what follows the same notation and conditions as in previous sections. Specifically, the variates $\lambda_i = (\epsilon_i, \eta_{i1}, ..., \eta_{id}), i \in \mathbb{Z}$, are assumed to be a sequence of iid random vectors on $R \times R^d$ for some integer $d \ge 1$ with $\mathbb{E}\epsilon_0 = 0$, $\mathbb{E}\epsilon_0^2 = 1$ and $\mathbb{E}(\epsilon_0\eta_{0k}) = \gamma_k, k = 1, ..., d$; and the variates x_k and u_k are defined as in A1 and A4, respectively. Let $v_j = (v_{j1}, ..., v_{jd_v})^T, d_v \le d$, be a linear vector process defined as in A2' and suppose that $y_k = \sum_{j=1}^k v_j$.

Let x be a fixed constant in R and in a neighbourhood of x consider the following local linear and quadratic conditions on the functional coefficient $\beta(\cdot)$.

A6. (i)
$$||\beta(y+x) - \beta(x) - \beta'(x)y|| \le C_x |y|^{1+\nu}$$
, or
(ii) $||\beta(y+x) - \beta(x) - \beta'(x)y - \frac{1}{2}\beta''(x)y^2|| \le C_x |y|^{2+\nu}$,

for some $0 < \nu \leq 1$, where C_x is a constant depending only on x.

Under these conditions the next result provides the asymptotic theory of $\widehat{\beta}_n(x)$.

Theorem 4.1. Suppose that K(x) is a positive real function with finite support satisfying $\int_{-\infty}^{\infty} K(s) ds = 1$. Then, under A6(i), we have

$$h^{-1}\left[\widehat{\beta}_n(x) - \beta(x)\right] \to_P \beta'(x) \int_{-\infty}^{\infty} sK(s)ds, \qquad (4.3)$$

for any $h \to 0$ satisfying $\min\{nh^2, nh/d_n\} \to \infty$. If A6(ii) holds, we have

$$\left(\sum_{k=1}^{n} y_{k} y_{k}^{T} K\left[(x_{k}-x)/h\right]\right)^{1/2} \left[\hat{\beta}_{n}\left(x\right) - \beta\left(x\right) - hL_{1n}\beta'(x) - \frac{1}{2}h^{2}L_{2n}\beta''(x)\right] \rightarrow_{D} \sigma_{\beta} \mathbb{N}_{d_{v}},$$
(4.4)

for any h satisfying $n^2 h^{5+2\nu}/d_n \to 0$ and $nh/d_n \to \infty$, where, for j = 1 and 2,

$$L_{jn} = \left\{ \sum_{k=1}^{n} y_k y_k^T K[(x_k - x)/h] \right\}^{-1} \sum_{k=1}^{n} y_k y_k^T K_j[(x_k - x)/h], \quad K_j(s) = s^j K(s), \quad (4.5)$$

 $\sigma_{\beta}^2 = \sigma^2 \int_{-\infty}^{\infty} K^2(x) dx$ and $\mathbb{N}_{d_v} \sim \mathcal{N}(0, I_{d_v})$ is a standard d_v -dimensional normal vector.

Remark 4.1. Result (4.3) shows that, under linear local behavior of $\beta(\cdot)$ in condition $\mathbf{A6}(i)$, $\widehat{\beta}_n(x)$ is a consistent estimator of $\beta(x)$ when $h \to 0$ and, as $n \to \infty$, h satisfies $\min\{nh^2, nh/d_n\} \to \infty$. Observe that in this nonstationary functional regression context two effective sample size conditions are used to achieve consistency: the first is $\sqrt{nh} \to \infty$ for the signal associated with the near I(1) regressor y_t ; and the second is $nh/d_n \to \infty$ for the signal associated with the local functional covariate x_t .¹ Under local quadratic behavior, in place of the self normalized limit theory given in (4.4), we also have the (mixed) normal limit theory

$$\left(\frac{n^{2}h}{d_{n}}\right)^{1/2} \left[\hat{\beta}_{n}\left(x\right) - \beta\left(x\right) - hL_{1n}\,\beta'(x) - \frac{1}{2}\,h^{2}L_{2n}\,\beta''(x)\right] \to_{D} \sigma_{\beta}\,\mathcal{Y}^{-1/2}\,\mathbb{N}_{d_{v}},\tag{4.6}$$

where \mathcal{Y} is a random matrix independent of \mathbb{N}_{d_v} defined by $\mathcal{Y} = \int_0^1 \Psi \Lambda_s L_X(ds, 0)$ with $\Psi \Lambda_s$ being given in (2.4) with $\mathbb{P}(\mathcal{Y} \neq 0) = 1$, as shown in the proof of Theorem 4.1 – see (8.18). The limiting signal matrix \mathcal{Y} is therefore positive definite almost surely.² Scaling the numerator and denominator of L_{1n} and using Proposition 4.1 below gives

$$\frac{1}{n}\sum_{k=1}^{n}y_{k}y_{k}^{T}K_{1}[(x_{k}-x)/h] = O_{p}[(nh/d_{n})^{1/2}],$$

¹See Theorem 3.1 and Remark 3.3 of Wang and Phillips (2009a), where the condition $nh/d_n \to \infty$ was used and discussed in the context of nonstationary nonparametric regression with potential long memory. When the covariate is I(1) or near I(1) then $d_n = \sqrt{n}$ and the condition is $\sqrt{n}h \to \infty$, in contrast to the usual effective sample size condition $nh \to \infty$ that is employed in stationary kernel regression.

²The nonsingularity of the limit matrix \mathcal{Y} simplifies the asymptotic theory of estimation and inference in model (4.1) with multiple regressors in comparison to similar cointegrating regression models with time varying parameter (TVP) coefficients of the form $z_k = y_k^T \beta(k/n) + u_k$ in place of (4.1). In models of the latter type, the limiting signal matrix is singular because kernel regression asymptotics focus attention on a single point in time, thereby reducing full signal strength to a single direction determined by the limiting process Y_t , where $Y_{n,\lfloor nt \rfloor} \Rightarrow Y_t$ with $Y_{nk} = y_k/d_n$. This singularity leads to multiple rates of convergence in different (random) directions in the limit – see Phillips et al. (2017) for a full analysis of the asymptotic theory for this model of TVP cointegration.

and from Theorem 3.1 with $c_n = d_n/h$ we have

$$\frac{d_n}{hn^2} \sum_{k=1}^n y_k y_k^T K \left[d_n \left(\frac{x_k}{d_n} - \frac{x}{d_n} \right) / h \right] \to_D \mathcal{Y}.$$

It follows that the asymptotic impact of the O(h) bias term on the distribution of $\hat{\beta}_n(x)$ is given by

$$\left(\sum_{k=1}^{n} y_k y_k^T K[(x_k - x)/h]\right)^{1/2} h L_{1n} = h \left(\sum_{k=1}^{n} y_k y_k^T K[(x_k - x)/h]\right)^{-1/2} \sum_{k=1}^{n} y_k y_k^T K_1[(x_k - x)/h]$$
$$= (hd_n)^{1/2} \left(\frac{d_n}{hn^2} \sum_{k=1}^{n} y_k y_k^T K[(x_k - x)/h]\right)^{-1/2} \frac{1}{n} \sum_{k=1}^{n} y_k y_k^T K_1[(x_k - x)/h]$$
$$= (hd_n)^{1/2} \times O_p \left(\frac{nh}{d_n}\right)^{1/2} = O_p(\sqrt{n}h)$$
(4.7)

which diverges by virtue of the effective sample size condition $\sqrt{n}h \to \infty$.

Remark 4.2. Liang et al. (2023) investigated the model (4.1) in the case where y_k are stationary variables satisfying certain conditions; and Wang and Phillips (2009a, 2011) considered the pure nonparametric regression model in which $y_k = 1$. In comparison with (4.4), the result given in Liang et al. (2023) and Wang and Phillips (2009a, 2011) has the form:

$$\left(\sum_{k=1}^{n} y_k y_k^T K[(x_k - x)/h]\right)^{1/2} \left[\widehat{\beta}_n(x) - \beta(x) - \frac{h^2 \beta''(x)}{2} \int_{-\infty}^{\infty} s^2 K(s) ds\right] \to_D \sigma_\beta \mathbb{N}_{d_v},$$

i.e., in (4.4) and (4.6), the linear term $hL_{1n}\beta'(x)$ disappears and L_{2n} in the limit theory (4.4) can be replaced by $\int_{-\infty}^{\infty} s^2 K(s) ds$ when y_k is stationary. The reason for the difference is that when y_k is stationary $\sum_{k=1}^{n} y_k y_k^T K[(x_k - x)/h]$ has a reduced signal with divergence rate $\frac{nh}{d_n}$ rather than $\frac{n^2h}{d_n}$, so that

$$\left(\frac{nh}{d_n}\right)^{1/2} hL_{1n} \,\beta'(x) = O_P(h) = o_P(1)$$

and L_{2n} can be replaced by $\int_{-\infty}^{\infty} s^2 K(s) ds$ by virtue of a simple calculation. See Liang et al. (2023) fo details. And when y_k is nonstationary Phillips and Wang (2023) found explicit limit formulae showing that the bias term can affect both the asymptotic variance and the convergence rates in nonstationary functional coefficient cointegrating regression even when x_k is stationary. The present results provide further extension of these findings to the case of multiple nonstationary regressors and a nonstationary functional covariate both of which are important in practical applications.

We may improve Theorem 4.1 by using local linear estimation (e.g., Fan and Gijbels (1996)) and imposing more restrictions between x_k and y_k . The local linear estimator $\hat{\beta}_L(x)$ of $\beta(x)$ in functional coefficient regression is defined by

$$\begin{pmatrix} \widehat{\beta}_L(x)\\ \widehat{\beta}'_L(x) \end{pmatrix} = \underset{\beta,\beta_1}{\operatorname{arg\,min}} \sum_{k=1}^n \left\{ z_k - y_k^T [\beta + \beta_1 (y_k - x)] \right\}^2 K\left(\frac{x_k - x}{h}\right),$$

leading to

$$\widehat{\beta}_{L}(x) = \left(V_{n0} - V_{n1}V_{n2}^{-1}V_{n1}\right)^{-1} \sum_{k=1}^{n} \left[I - V_{n1}V_{n2}^{-1}(x_{k} - x)\right] y_{k}z_{k}K\left(\frac{x_{k} - x}{h}\right), \quad (4.8)$$

where $V_{nj} = \sum_{k=1}^{n} y_k y_k^T K(\frac{x_k - z}{h}) (x_k - x)^j$ for j = 0, 1 and 2.

Theorem 4.2. Let $\epsilon_i, i \in \mathbb{Z}$ be independent of $(\eta_{i1}, ..., \eta_{id}), i \in \mathbb{Z}$. Suppose that K(x) is a positive real function with finite support satisfying $\int_{-\infty}^{\infty} K(x)dx = 1$ and $\int_{-\infty}^{\infty} xK(x)dx = 0$. Then, under A6(ii), we have

$$\left(\sum_{k=1}^{n} y_k y_k^T K[(x_k - x)/h]\right)^{1/2} \left[\widehat{\beta}_L(x) - \beta(x) - \frac{h^2 \beta''(x)}{2} \int_{-\infty}^{\infty} s^2 K(s) ds\right]$$

$$\rightarrow_D \sigma_\beta \mathbb{N}_{d_v}, \tag{4.9}$$

for any h satisfying $\max\{n^2h^{5+2\nu}/d_n, nh^4\} \to 0$ and $nh/d_n \to \infty$, where $\sigma_{\beta}^2 = \sigma^2 \int_{-\infty}^{\infty} K^2(x) dx$ and $\mathbb{N}_{d_v} \sim \mathcal{N}(0, I_{d_v})$ is a standard d_v -dimensional normal vector.

Remark 4.3. The independence condition between x_k and y_k is imposed to establish the following Proposition 4.1, which plays a key part in the proof of Theorem 4.2. Since $\int_{\infty}^{\infty} l(x)dx = 0$ is assumed in this result, the sample moment $S_{n,l}$ given below in (4.10) is referred to as a 'zero energy' statistic following the discussion in Remark 3.3. As explained there, we are presently unable to relax this condition even when only a rough estimate of the order of $S_{n,l}$ is needed.

Proposition 4.1. Under the conditions of Theorem 4.2, for any bounded real function l(x) satisfying $\int_{-\infty}^{\infty} l(x)dx = 0$ and $\int_{-\infty}^{\infty} |xl(x)|dx < \infty$, we have

$$S_{n,l} := \frac{1}{n} \sum_{k=1}^{n} y_k y_k^T l[(x_k - x)/h] = O_P[(nh/d_n)^{1/2}].$$
(4.10)

Remark 4.4. In comparison with Theorem 4.1, the local linear estimator in model (4.1) has bias reducing properties. This property matches that of stationary time series regression where both x_k and y_k are stationary but differs from the model in which y_k is stationary and x_k is nonstationary. In the latter case Liang et al. (2023) proved that the bias reducing advantage in local linear estimation is lost, a limitation that was first noticed in the work of Wang and Phillips (2009b, 2011) on nonstationary kernel regression.

Remark 4.5. For practical applications model (4.1) can be readily extended to include an intercept in the regression with its own functional coefficient, as in a model of the following form

$$z_k = \chi_k^T \beta(x_k) + u_k, \tag{4.11}$$

where x_k and u_k are defined as in **A1** and **A4**, respectively, and $\chi_k = (\ell'_k, y'_k)'$ in which $\ell'_k = (1, k, ..., k^p)$ is a vector of polynomial time trends including an intercept and $y_k = \sum_{j=1}^k v_j$ where $v_j = (v_{j1}, ..., v_{jd_v})^T$, with $d_v \leq d$, is a linear vector process defined as in **A2'**. Let $\Psi \Lambda_t$ be given as in (2.4) and write

$$W_t = (1, t, ..., t^p, (\Psi \Lambda_t)^T).$$

It is readily seen that, on $D_{R^{1+p+d_v}}[0,1]$,

$$G_n^{-1}\chi_{\lfloor nt \rfloor} \Rightarrow W(t), \text{ where } G_n = \text{diag}(1, n, ..., n^p, \sqrt{n}I_{d_v}).$$

and $\int_0^1 g(W_t) L_X(ds, a)$ is well-defined for any continuous function g(...) on R^{1+p+d_v} . Based on these facts, by the same arguments as those used in establishing Theorem 4.2 we have the following result for the local linear estimator $\widetilde{\beta}_L(x)$ of $\beta(x)$ in model (4.11) defined by

$$\widetilde{\widehat{\beta}_L}(x) = \left(\widetilde{V}_{n0} - \widetilde{V}_{n1}\widetilde{V}_{n2}^{-1}\widetilde{V}_{n1}\right)^{-1} \sum_{k=1}^n \left[I - \widetilde{V}_{n1}\widetilde{V}_{n2}^{-1}(x_k - x)\right] \chi_k z_k K\left(\frac{x_k - x}{h}\right), \quad (4.12)$$

where $\widetilde{V}_{nj} = \sum_{k=1}^{n} \chi_k \chi_k^T K\left(\frac{x_k - z}{h}\right) (x_k - x)^j$ for j = 0, 1 and 2.

Theorem 4.3. Let $\epsilon_i, i \in \mathbb{Z}$ be independent of $(\eta_{i1}, ..., \eta_{id}), i \in \mathbb{Z}$. Suppose that K(x) is a positive real function with finite support satisfying $\int_{-\infty}^{\infty} K(x)dx = 1$ and $\int_{-\infty}^{\infty} xK(x)dx = 0$. Then, under A6(ii), we have

$$\left(\sum_{k=1}^{n} \chi_k \chi_k^T K[(x_k - x)/h]\right)^{1/2} \left[\widetilde{\widehat{\beta}_L}(x) - \beta(x) - \frac{h^2 \beta''(x)}{2} \int_{-\infty}^{\infty} s^2 K(s) ds\right]$$

$$\to_D \sigma_\beta \mathbb{N}_{1+p+d_v}, \tag{4.13}$$

for any h satisfying $\max\{n^2h^{5+2\nu}/d_n, nh^4\} \to 0$ and $nh/d_n \to \infty$, where $\sigma_{\beta}^2 = \sigma^2 \int_{-\infty}^{\infty} K^2(x) dx$ and $\mathbb{N}_{1+p+d_v} \sim \mathcal{N}(0, I_{1+p+d_v})$ is a standard $(1+p+d_v)$ -dimensional normal vector.

The bandwidth conditions in Theorem 4.3 seem reasonable for most applications. For instance, in the important case where $d_n = \sqrt{n}$, the conditions require that $h = o(1/n^{1/4})$ in conjunction with $\sqrt{n}h \to \infty$ which, as noted earlier, is the effective sample size condition in nonparametric regression with unit root and local unit root nonstationary time series. The estimator (4.12) and limit theory of Theorem 4.3 are particularly useful in applications where the regression model (4.11) includes an intercept and deterministic trend. For example, in the empirical study of Section 6 it is important to allow for a covariate x_t representing atmospheric CO₂, which is a nonstationary time series that manifests both a stochastic trend and drift over the historical period of observation.

4.1 Specification testing

This section constructs a simple specification test that is useful for later empirical application. More general settings require certain technical extensions, which will be considered in subsequent works. Consider a nonlinear cointegrating regression model with functional coefficients

$$z_k = \beta_0(x_k) + \beta_1(x_k) h(y_k) + u_k, \qquad (4.14)$$

in which y_k and u_k are defined as in **A2** and **A4** respectively, x_k satisfies **A1** with $\tau = 0$, $\beta_0(x)$ and $\beta_1(x)$ are unknown smooth functions defined on \mathbb{R} , and h(x) is a homogeneous function defined by

$$h(\lambda x) = v(\lambda)H(x) + R(\lambda, x)$$
(4.15)

so that $v(\lambda) > 0$ for all $\lambda > 0$, H(x) is continuous on R and $\lim_{\lambda \to \infty} \sup_{|x| \le K} |R(\lambda, x)/h(\lambda x)| = 0$ for any $K < \infty$. We aim to test the hypothesis:

$$H_0: \beta_0(x) = \beta_{01} + \beta_{02}x, \quad \beta_1(x) = \beta_1 \quad \text{for } x \in R.$$
(4.16)

Write $G_k = (1, x_k, h(y_k))$ and $\theta = (\beta_{01}, \beta_{02}, \beta_1)$. As in Wang and Phillips (2016), we make use of the following test statistic:

$$T_n = \int_{-\infty}^{\infty} \left\{ \sum_{k=1}^{n} K[(x_k - x)/h] \left(z_k - \hat{\theta}_n G_k^T \right) \right\}^2 \pi(x) dx,$$

where $\pi(x)$ is a positive integrable function satisfying $\int_{-\infty}^{\infty} (1+x^2)\pi(x)dx < \infty$, K(x) is a kernel function having a compact support and satisfying that

$$|K(x) - K(y)| \le C|x - y|$$

whenever |x - y| is sufficiently small, h is a bandwidth satisfying $h \equiv h_n \to 0$ as the sample size $n \to \infty$, and $\hat{\theta}_n$ is a LS estimator of the unknown parameter θ under the null H_0 , i.e.,

$$\hat{\theta}_n = \left(\sum_{k=1}^n G_k G_k^T\right)^{-1} \sum_{k=1}^n z_k G_k.$$

The statistic T_n is a modification of the test statistic discussed by Härdle and Mammen (1993) for the random sample case, which was also used in Gao et al. (2012) for a nonlinear cointegrating model with a martingale error structure. We have the following result.

Theorem 4.4. Under the null hypothesis H_0 , we have

$$T_{n,d} := \frac{d_n}{nh} T_n \to_D \tau_0 L_X(1,0), \tag{4.17}$$

for any h satisfying $nh^2 \log n/d_n \to 0$ and $n^{1-\delta_0}h/d_n \to \infty$, where

$$\tau_0 = \sigma^2 \int_{-\infty}^{\infty} K^2(s) ds \int_{-\infty}^{\infty} \pi(x) dx$$
(4.18)

and δ_0 can be as small as required.

Remark 4.6. As noted in Wang and Phillips (2016), in the short memory case (i.e., x_k satisfies A1 with $\tau = 0$ under SM), $d_n = \phi \sqrt{n}$ and result (4.17) reduces to

$$T_{n,0} = \frac{\phi}{\sqrt{nh}} T_n \to_D \tau_0 L_B(1,0).$$
(4.19)

When u_k is a stationary martingale difference, $\sigma^2 = \mathbb{E}u_0^2$, which can be estimated by

$$\hat{\sigma}_n^2 = \frac{\sum_{k=1}^n \left(z_k - \hat{\theta}_n G_k^T \right)^2 K \left[(x_k - x)/h \right]}{\sum_{k=1}^n K \left[(x_k - x)/h \right]},$$

based on a localized version of the usual residual sum of squares. Further, ϕ can be estimated by a standard HAC method or other alternative methods, indicating that in the short memory case the test $T_{n,0}$ is directly applicable. However, in the long memory case, the scaling in the statistic (4.17) relies on the expansion rate parameter $d_n^2 \sim c_\mu n^{3-2\mu} a^2(n)$, which in turn relies on the unknown value of μ . Even in the simple case where a(n) is constant and $d_n \sim cn^{\frac{1}{2}+d}$ for some constant c, the required scaling depends on the (typically unknown) value of the long memory parameter $d = 1 - \mu$. In consequence, the statistic $T_{n,d}$ is not well suited for practical implementation in this type of specification testing when the near integrated time series x_k is driven by long memory innovations. We refer to Wang and Phillips (2016, Section 3) for further details on that complication.

Remark 4.7. To investigate asymptotic power, as in Wang and Phillips (2016), we may consider the following local alternative model:

$$H_1: \beta_0(x) = \beta_{01} + \beta_{02}x + \rho_n m(x), \quad \beta_1(x) = \beta_1 \quad \text{for } x \in R.$$
(4.20)

where ρ_n is a sequence of constants measuring local deviations from the null and m(x) is a real function. Suppose that, in a neighbourhood of x,

$$|m(x+y) - m(x)| \le C |y|^{\gamma} m_1(x)$$

for some $\gamma \in (0,1]$, where m(x) and $m_1(x)$ are real functions satisfying that $\int_{-\infty}^{\infty} [1 + m^2(x) + m_1^2(x)] \pi(x) dx < \infty$ and $\int_{-\infty}^{\infty} m^2(x) \pi(x) dx > 0$. A similar argument to that used in Theorem 3.2 of Wang and Phillips (2016) yields the following result under the alternative H_1

$$\lim_{n \to \infty} \mathbb{P}\left(\frac{d_n}{nh} T_n \ge t_0\right) = 1,$$

for any $t_0 > 0$, any $h \to 0$ satisfying $n^{1-\delta_0}h/d_n \to \infty$ where δ_0 can be as small as required, and any ρ_n satisfying $nh\rho_n^2/d_n \to \infty$. This result indicates that the T_n test has nontrivial power against local alternatives of the form (4.20) whenever $\rho_n \to 0$ at a rate that is slower than $[d_n/(nh)]^{1/2}$, as $nh/d_n \to \infty$.

Remark 4.8. By imposing more restrictions between x_k and y_k , it is feasible to consider a different test statistic. In fact, as in Wang and Phillips (2012), we may introduce the kernel-smoothed test statistic

$$\widetilde{T}_n = \sum_{k,j=1,k\neq j}^n \hat{u}_k \hat{u}_j K \big[(x_k - x_j)/h \big],$$

where $\hat{u}_k = z_k - \hat{\theta}_n G_k^T$. The following result provides a standard normal limit distribution free of any nuisance parameters, facilitating practical application.

Theorem 4.5. Suppose that $\{x_k\}_{k\geq 1}$ is independent of $\{y_k\}_{k\geq 1}$ and x_k satisfies **A1** under **SM** with additional coefficient condition $\sum_{k=0}^{\infty} k^{1+\delta} |\phi_k| < \infty$ for some $\delta > 0$ and $\mathbb{E}\epsilon_0^6 < \infty$. Furthermore, in addition to **A4**, $\sup_{k\geq 1} \mathbb{E}(u_k^4 | \mathcal{F}_{k-1}) < \infty$. Then, under the null hypothesis, we have

$$\frac{\widetilde{T}_n}{\sqrt{2}\widetilde{\sigma}_n} \to_D \mathcal{N}(0,1), \tag{4.21}$$

for any h satisfying $nh^2 \to \infty$ and $nh^4 \log^2 n \to 0$, where

$$\widetilde{\sigma}_n^2 = \sum_{k,j=1,k\neq j}^n \hat{u}_k^2 \hat{u}_j^2 K^2 \big[(x_k - x_j)/h \big].$$

5 Simulations

This section explores the finite sample performance of the functional coefficient regression estimators proposed in Section 4. The following two models are considered:

• M1: $z_k = y_k \beta(x_k) + u_k$,

• M2:
$$z_k = \beta_0(x_k) + y_k^* \beta_1(x_k) + u_k$$

In the simulations, the covariate x_k is generated according to $x_k = x_{k-1} + \xi_k$. For the linear process $\xi_k = \sum_{j=0}^{\infty} \phi_j \epsilon_{k-j}$, we employ the model $(1-L)^d \xi_k = \epsilon_k$ with $0 \le d < 0.5$ and innovations $\epsilon_k \sim_{iid} \mathcal{N}(0, 0.1^2)$. The regressor y_k follows $y_k = y_{k-1} + v_k$, where $v_k = 0.5v_{k-1} + w_k$, and $w_k = (\epsilon_{yk} + \theta \epsilon_k)/\sqrt{1+\theta^2}$. The process ϵ_{yk} is iid standard normal and independent of ϵ_k . The regressor $y_k^* = y_k + 0.1k$ so that y_k^* is a unit root process with additive drift that mimics the property of the regressor $\ln CO_{2,k}$ in the empirical study of climate sensitivity. The regression error has the composite form $u_k = (e_k + \lambda_1 \epsilon_{yk} + \lambda_2 \epsilon_k)/\sqrt{1+\lambda_1^2+\lambda_2^2}$, where the e_k are iid standard normal and independent of the innovations $(\epsilon_{yk}, \epsilon_k)$, a formulation that accommodates the possibility of endogeneity in the regressor y_k . The setting $x_1 = 0$ is used to examine pointwise estimation accuracy at x = 0. To avoid problems of a weak signal in the regressor in nonparametric estimation of model M1, the initialization $y_0 = 10$ is employed, which avoids occasional clustering of near zero observations in small samples. For M1, we consider the functional coefficient $\beta(x) = 1 + x + x^2$, and for M2, we consider $\beta_0(x) = 1 + x + x^2$, $\beta_1(x) = 1 - x - x^2$. A Gaussian kernel is used throughout and the number of replications is 50,000.

The pointwise estimation accuracy of the local level estimator $\hat{\beta}_n(x)$ in model M1 is reported in Table 1. The two figures in each entry are the finite sample bias and standard error (shown in square brackets). A fixed bandwidth $h = C_h n^{\gamma}$ is used where the constant scale coefficient C_h and power parameter γ are indicated in the table. Here, and later for model M2, a fixed bandwidth $h = C_h n^{\gamma}$ is used in demonstrating the performance of the local level and local linear estimators. The usual bandwidth formula $h = C_h \hat{\sigma}_x n^{\gamma}$ is inappropriate in the present context because the standard deviation of a nonstationary regressor or covariate diverges and this typically leads to bandwidth divergence.

The left panel with $\gamma = -3/10$ meets the bandwidth condition given in Theorem 4.1, whereas the right panel with $\gamma = -1/5$ does not. When $(\theta, \lambda_1, \lambda_2) = (0, 0, 0)$, x_k and y_k are independent and both are independent of the equation error u_k . Other scenarios demonstrate finite sample performance when that independence is removed. The local level estimator seems to work well with diminishing bias and standard error in all the scenarios considered. The performance is not sensitive to the correlation parameters $(\theta, \lambda_1, \lambda_2)$, thereby indicative of robustness including robustness to endogeneity in the regression, a result that mirrors earlier findings on nonparametric cointegrating regression in Wang and Phillips (2009b). A larger bandwidth choice with higher γ seems to make both bias and standard error worse, as may be expected. On the other hand, a larger memory parameter d raises signal strength and helps to reduce the bias. These results are obtained using a fixed given bandwidth. It might be expected that improved results could be achieved with variable bandwidth choices better suited to the specific generating mechanism. The present limit theory only provides general guidance and optimal bandwidth results are well known to be scarce in nonstationary nonparametric regression, although Wang and Phillips (2023) provide some findings for nonlinear cointegrated regression. The difficulties of developing a general theory of optimal bandwidth choice are substantially greater here with nonstationarity in the covariate as well as the regressor.

Table 1: Finite sample mean bias and standard error (in square brackets) of the local level estimator $\hat{\beta}_n(x)$ at point x = 0 for model M1 with $h = 0.5n^{\gamma}$

	$\gamma = -$	-3/10	$\gamma = -$	$\gamma = -1/5$			
n	d = 0	d = 0.4	d = 0	d = 0.4			
		$(\theta, \lambda_1, \lambda_2) =$	(0, 0, 0)				
100	$0.016 \ [0.076]$	$0.013 \ [0.073]$	$0.040 \ [0.142]$	$0.033 \ [0.119]$			
400	$0.008 \ [0.041]$	$0.007 \ [0.051]$	$0.026 \ [0.089]$	$0.022 \ [0.076]$			
800	$0.005 \ [0.031]$	$0.004 \ [0.045]$	0.019 [0.065]	$0.016 \ [0.059]$			
		$(\theta, \lambda_1, \lambda_2) =$	(1, 0, 0)				
100	0.017 [0.072]	$0.014 \ [0.071]$	$0.043 \ [0.136]$	$0.034 \ [0.115]$			
400	0.008 [0.040]	0.006 [0.051]	0.026 [0.084]	0.022 [0.073]			
800	0.005 [0.031]	$0.004 \ [0.045]$	0.020 [0.061]	0.017 [0.058]			
		$(\theta, \lambda_1, \lambda_2) =$	(0, 1, 1)				
100	0.017 [0.074]	$0.010 \ [0.070]$	0.040 [0.143]	$0.031 \ [0.119]$			
400	0.007 $[0.039]$	0.005 [0.048]	0.027 [0.090]	0.020 [0.074]			
800	0.005 [0.029]	0.004 [0.040]	0.019 [0.064]	0.016 [0.057]			
		$(\theta, \lambda_1, \lambda_2) =$	(1, 1, 1)				
100	$0.016 \ [0.071]$	0.013 [0.068]	0.042 [0.135]	$0.035 \ [0.116]$			
400	0.007 $[0.037]$	0.005 [0.046]	0.026 [0.083]	$0.020 \ [0.072]$			
800	0.005 [0.028]	0.003 [0.039]	0.020 $[0.061]$	$0.016 \ [0.056]$			
-							

Table 2 collects parallel results for the local linear estimator $\hat{\beta}_L(x)$. The local linear estimator is much more sensitive to bandwidth than the local level estimator. Poor bandwidth choice may cause the bias and/or standard error to increase and make the estimator seem inconsistent. When $\gamma = -1/5$, which does not satisfy the bandwidth condition in Theorem 4.2, the bias seems to increase from n = 100 to 400, and then decrease from n = 400 to 800. We have tried increasing the sample size and confirmed that the bias is decreasing, but at a very slow rate. Results with $\gamma = -3/10$ seem satisfactory. The results again seem insensitive to the correlation parameter $(\theta, \lambda_1, \lambda_2)$, showing that the local linear estimator retains robustness to endogeneity. The bias is smaller and the standard error is larger when there is stronger memory in ξ_k (larger d). Compared to the results in Table 1, the findings for the local linear estimator indicate that it outperforms the local level estimator in terms of both bias and standard deviation under the same bandwidth conditions.

Table 2: Finite sample mean bias and standard error (in square brackets) of the local linear estimator $\hat{\beta}_L(x)$ at point x = 0 for model M1 with $h = 0.5n^{\gamma}$

$\gamma = -3/10 \qquad \gamma = -1/5$							
n	$\frac{d}{d=0}$	d = 0.4	$\frac{d}{d} = 0$	d = 0.4			
	<i>u</i> = 0	$\frac{\theta}{(\theta, \lambda_1, \lambda_2)} =$		<i>u</i> = 0.1			
100	$0.006 \ [0.037]$	0.005 [0.055]	$0.006 \ [0.040]$	$0.010 \ [0.053]$			
400	$0.005 \ [0.029]$	$0.004 \ [0.048]$	$0.012 \ [0.027]$	$0.013 \ [0.043]$			
800	$0.004 \ [0.025]$	$0.003 \ [0.044]$	$0.012 \ [0.023]$	$0.011 \ [0.038]$			
		$(heta, \lambda_1, \lambda_2) =$	(1, 0, 0)				
100	$0.006 \ [0.036]$	$0.005 \ [0.054]$	$0.007 \ [0.039]$	$0.010 \ [0.053]$			
400	$0.005 \ [0.030]$	$0.004 \ [0.049]$	$0.013 \ [0.027]$	$0.012 \ [0.043]$			
800	$0.004 \ [0.027]$	$0.003 \ [0.045]$	$0.012 \ [0.023]$	$0.011 \ [0.038]$			
		$(\theta, \lambda_1, \lambda_2) =$	(0, 1, 1)				
100	$0.006 \ [0.030]$	$0.003 \ [0.046]$	$0.006 \ [0.036]$	$0.008\ [0.047]$			
400	$0.005 \ [0.024]$	$0.003 \ [0.040]$	$0.013 \ [0.024]$	$0.012 \ [0.036]$			
800	$0.004 \ [0.021]$	$0.002 \ [0.036]$	$0.012 \ [0.020]$	$0.011 \ [0.032]$			
		$(heta, \lambda_1, \lambda_2) =$	(1, 1, 1)				
100	$0.005 \ [0.031]$	$0.003 \ [0.045]$	$0.006 \ [0.035]$	$0.007 \ [0.046]$			
400	$0.005 \ [0.025]$	$0.003 \ [0.040]$	$0.013 \ [0.024]$	$0.011 \ [0.037]$			
800	$0.004 \ [0.022]$	$0.002 \ [0.038]$	$0.012 \ [0.019]$	$0.011 \ [0.032]$			

We next consider model M2. The finite sample bias and standard error of the local level estimator for the two functional coefficients are collected in Table 3. We use $h = 1.5n^{-3/10}$ with an increased scale coefficient $C_h = 1.5$ which helps to avoid near singularity in the weighted signal matrix. The results show that the slope coefficient $\beta_1(x)$ is more accurately estimated than the intercept coefficient $\beta_0(x)$, reflecting the different signal strengths in the corresponding regressors. Also noted is that estimation accuracy deteriorates as the memory parameter dincreases. The explanation is simply that with stronger memory in $\xi_k = \Delta x_k$, the covariate x_k wanders more extensively, leading to fewer observations being available in local estimation. Estimation is again seen to be insensitive to the correlation parameters $(\theta, \lambda_1, \lambda_2)$, showing that robustness to endogeneity applies in the estimation of model M2 also. Table 4 reports similar results for the local linear estimator $\widetilde{\beta}_L(x)$. The estimator performance is extremely sensitive to bandwidth, especially when d = 0.4. A larger scale coefficient $C_h = 2$ is used to avoid singularity in the weighted signal matrix. Results in the SM case with d = 0 show monotonically decreasing bias and standard error. In the LM case with d = 0.4, the bias sometimes does not decay monotonically. These simulation findings suggest that estimator performance in this scenario is extremely sensitive to bandwidth. Consequently, it appears that finding an appropriate bandwidth selection rule that applies in all situations with a diverse range of nonstationarity in the variables is a challenging problem for future investigation.

	<i>d</i> =	= 0	d = 0.4			
n	$\beta_0(x)$	$\beta_1(x)$	$\beta_0(x)$	$\beta_1(x)$		
		$(\theta, \lambda_1, \lambda_2) =$	=(0,0,0)			
100	$1.827 \ [6.661]$	$-0.235 \ [0.566]$	$2.484 \ [10.405]$	-0.299 $[0.958]$		
400	$0.821 \ [4.910]$	$-0.112 \ [0.326]$	$0.820 \ [6.795]$	$-0.115 \ [0.623]$		
800	$0.472 \ [4.313]$	$-0.070 \ [0.236]$	$0.460 \ [6.001]$	$-0.070 \ [0.554]$		
		$(heta, \lambda_1, \lambda_2) =$	(1, 0, 0)			
100	$2.711 \ [7.778]$	-0.306 [0.689]	$3.905 \ [13.517]$	-0.433 [1.277]		
400	$1.194 \ [5.227]$	$-0.140 \ [0.380]$	$1.287 \ [8.893]$	-0.158 [0.843]		
800	$0.711 \ [4.473]$	-0.084 [0.277]	$0.762 \ [7.939]$	-0.098 $[0.759]$		
		$(heta, \lambda_1, \lambda_2) =$	(0, 1, 1)			
100	$1.867 \ [6.724]$	-0.234 [0.566]	$2.379\ [10.200]$	-0.290 $[0.931]$		
400	$0.747 \ [4.874]$	-0.108 [0.324]	$0.649 \ [7.697]$	$-0.097 \ [0.714]$		
800	$0.449 \ [4.271]$	-0.068 [0.235]	$0.309\ [6.434]$	$-0.053 \ [0.586]$		
		$(heta, \lambda_1, \lambda_2) =$	(1, 1, 1)			
100	2.702 [7.849]	$-0.302 \ [0.685]$	$3.584 \ [13.390]$	$-0.400 \ [1.259]$		
400	$1.193 \ [5.180]$	$-0.139 \ [0.379]$	$1.096 \ [8.888]$	-0.136 [0.841]		
800	$0.727 \ [4.396]$	$-0.083 \ [0.272]$	0.534 [7.742]	$-0.075 \ [0.729]$		

Table 3: Finite sample mean bias and standard error (in square brackets) of the local level estimator at point x = 0 for model M2 with bandwidth $h = 1.5n^{-3/10}$

These simulation findings in the present functional coefficient model setting, where both the regressor y_k and the smoothing covariate x_k are nonstationary, show that nonparametric estimation can be very sensitive to bandwidth. This sensitivity is found to be become severe when there are multiple regressors and local linear methods are used. Poor choice of bandwidth can worsen finite sample performance, sometimes with increasing bias and/or variance even as the sample size rises from n = 100 to n = 400, and larger sample sizes are needed to obtain improvements in performance. This high sensitivity is primarily due to the random wandering nature of the covariate x_k and its functional interaction with the nonstationary regressor y_k by virtue of the nonparametric treatment of the functional coefficient. Standard cross validation, which is not validated in the present setting of dual-source nonstationarity, does not materially improve matters even if implemented within each replication. Use of small bandwidths typically increases the risk of the locally weighted signal matrix being close to singular, leading to a form of ill-posed inverse problem analogous to, but originating differently from, that which arises in certain microeconometric instrumental variable regressions (e.g., Hall and Horowitz (2005)). Problems of this type also arise in nonparametric regression whenever signal information is limited to very few observations, as when strong effects of long memory are present in the data (e.g., Wang and Phillips (2022)). In such circumstances, estimation can become volatile and unreliable, which in turn interferes with the performance of methods such as cross validation. It therefore appears that such problems as ill-posed inversions and the curse of dimensionality in nonparametric estimation are exacerbated in the functional coefficient dual-source nonstationary setting. Tackling these issues systematically using methods such as regularization is a challenging task to be addressed in future research.

Table 4: Finite sample mean bias and standard error (in square brackets) of the local linear estimator at point x = 0 for model M2 with bandwidth $h = 2n^{-3/10}$

	d =	= 0	d =	d = 0.4			
n	$\beta_0(x)$	$\beta_1(x)$	$\beta_0(x)$	$\beta_1(x)$			
		$(\theta, \lambda_1, \lambda_2) =$	(0, 0, 0)				
100	-1.633 [3.722]	$0.161 \ [0.330]$	-1.904 [7.835]	$0.188 \ [0.728]$			
400	-0.542 [2.816]	$0.034\ [0.201]$	-0.056 [5.673]	-0.008 [0.541]			
800	-0.169 [2.200]	-0.004 [0.135]	$0.062 \ [5.391]$	-0.023 [0.522]			
		$(heta, \lambda_1, \lambda_2) =$	(1, 0, 0)				
100	-1.884 [4.267]	$0.186\ [0.393]$	-2.177 [9.869]	$0.217 \ [0.942]$			
400	-0.627 [3.015]	$0.044 \ [0.233]$	-0.075 [7.743]	$-0.005 \ [0.747]$			
800	-0.183 [2.306]	$-0.001 \ [0.157]$	$0.084 \ [7.241]$	-0.024 [0.705]			
		$(heta, \lambda_1, \lambda_2) =$	(0, 1, 1)				
100	-1.685 [3.676]	$0.167 \ [0.332]$	-2.407 [7.827]	$0.239\ [0.738]$			
400	-0.558 [2.806]	$0.036\ [0.199]$	-0.497 [5.283]	$0.035\ [0.508]$			
800	-0.192 [2.198]	$-0.002 \ [0.138]$	-0.297 [4.508]	$0.012 \ [0.441]$			
		$(heta, \lambda_1, \lambda_2) =$	(1, 1, 1)				
100	-1.921 [4.232]	$0.190 \ [0.396]$	-2.864 [9.828]	$0.285\ [0.950]$			
400	-0.649 [3.016]	$0.047 \ [0.235]$	-0.646 [6.287]	$0.053 \ [0.614]$			
800	-0.210 [2.350]	$0.004 \ [0.164]$	-0.404 [5.872]	$0.025 \ [0.579]$			

5.1 Test performance

This section examines the finite sample performance of the two test statistics proposed in Section 4.1. First, convergence in both (4.17) and (4.21) is found to be slow and the finite sample density

of $T_{n,0}$ is more concentrated at the origin than that of the limit $\tau_0 L_X(1,0)$, which results in severe under-sizing. Second, the density of $\tilde{T}_n/\sqrt{2\tilde{\sigma}_n^2}$ is biased to the left and has smaller variance than the standard normal, leading to bias distortion. The wild bootstrap procedure is adopted to improve the finite sample performance of these statistics. Our experiments focus on model M2 to provide more useful insight on the performance of the tests that are employed in the empirical work.

In the short memory case with d = 0, the bootstrap size and local power of the two statistics are reported in Table 5. The bandwidth is $h = n^{-1/3}$, which meets the requirements in Theorems 4.4 and 4.5. We consider $H_0: \beta_0(x) = 1 + z, \beta_1(x) = 1$ and $m(x) = x^2, \rho_n = n^{-1/15}$, which satisfy the conditions in Remark 4.7. From Table 5 it is evident that both tests have good size and local power performance. The \tilde{T}_n statistic is slightly undersized when n = 100 but has good size when n = 400. The $T_{n,d}$ statistic seems somewhat more powerful than the \tilde{T}_n statistic. Importantly, dependence between x_k and y_k and endogeneity in (x_k, y_k) have negligible effects on test performance. These finite sample properties of the tests support use of the bootstrap procedure in empirical work such as the climate data sensitivity application in Section 6.

$T_{n,d}$					\widetilde{T}_n							
	size		loc	local power			size		loc	local power		
n	1%	5%	10%	1%	5%	10%	1%	5%	10%	1%	5%	10%
$(\theta, \lambda_1, \lambda_2) = (0, 0, 0)$												
100	1.6	5.9	11.7	6.7	17.9	26.2	0.6	2.4	6.7	4.9	10.5	15.0
400	0.7	5.3	10.9	78.9	87.1	90.9	0.9	4.9	9.6	72.0	81.1	85.3
					$(heta,\lambda_1$	$(1, \lambda_2) =$	(1, 0, 0)					
100	0.7	5.5	10.0	7.3	16.7	24.3	0.5	3.0	6.1	5.2	11.6	17.3
400	1.1	6.0	10.5	78.7	87.0	90.0	0.6	4.9	9.5	73.1	82.3	85.9
	$(heta,\lambda_1,\lambda_2)=(0,1,1)$											
100	0.7	5.0	10.7	10.7	23.9	32.0	0.3	2.6	5.7	6.8	14.2	20.4
400	0.7	3.9	8.0	85.8	93.1	96.1	1.0	5.2	9.9	82.5	89.0	91.5
	$(heta,\lambda_1,\lambda_2)=(1,1,1)$											
100	0.6	5.3	11.4	9.8	21.3	29.2	0.4	2.9	5.9	7.0	13.9	20.2
400	1.1	5.1	10.4	85.9	92.9	94.4	0.8	4.7	10.1	80.5	87.7	90.2

Table 5: Finite sample size and local power of bootstrap procedure in model M2 with d = 0

We also examined the performance of the bootstrap procedure in the LM case with d = 0.4. This implementation works under the assumption of SM innovations (with d = 0) whereas the true generating mechanism has d = 0.4. The results are collected in Table 6 with $(\theta, \lambda_1, \lambda_2) =$ (0, 0, 0). Results for other combinations of $(\theta, \lambda_1, \lambda_2)$ are similar and are omitted. Evidently, both statistics are seen to be slightly undersized when n is small. When n = 400, the statistic $T_{n,d}$ still suffers from undersizing but \tilde{T}_n has good size performance. This outcome matches the conjecture in Wang and Phillips (2016) that $T_{n,d}$ would become more conservative as d increases. What may be unexpected in the findings is the high power performance. Since the statistics themselves are not designed to accommodate long memory, and the limit theory of the bootstrap is not investigated here, these properties are issues left for future research.

Table 6: Finite sample size and local power performance in model M2 with d = 0.4 and $(\theta, \lambda_1, \lambda_2) = (0, 0, 0)$

		$T_{n,d}$			\widetilde{T}_n	
n	1%	5%	10%	1%	5%	10%
			si	ze		
100	0.7	3.6	8.5	0.3	3.2	7.9
200	0.6	3.3	8.9	0.9	4.9	10.3
400	0.3	4.4	8.2	1.4	5.4	11.1
			local p	power		
100	75.8	87.0	91.2	79.9	85.2	87.9
200	97.9	99.9	99.9	99.3	99.4	99.6
400	99.0	99.7	99.7	100.0	100.0	100.0

6 Application to Global Climate Sensitivity

As an application of our methods we consider the problem of estimating Earth's climate sensitivity to a given increase in atmospheric CO₂ concentration. As described in Storelvmo et al. (2018), this is an issue on which there is much ongoing research, primarily with the use of large scale global climate models. In these global climate modeling exercises analysis relies on computer simulation data generated from immensely detailed models of Earth's climate using an ensemble of initializations of the variables that help to assess model sensitivity. An alternative approach that instead relies on observational data is to use econometric methods to fit much simpler dynamic panel models from which parameter estimates may be obtained to assess the impact on climate of rising atmospheric CO₂ concentrations. The methodology has been developed in recent work by Magnus et al. (2011), Storelvmo et al. (2016) and Phillips et al. (2020). An advantage of the approach is that observationally based confidence intervals may be constructed for the key parameters that are involved in measuring climate change dynamics and the long term impact of rising CO₂ concentrations. Recent research (Yuan et al., 2022) indicates that use of observational data, rather than climate model simulations from multiple ensembles, helps to narrow the confidence interval in the estimation of the Earth's climate sensitivity.

Our application here uses three observational data sets: temperature (T_{it}) , surface level solar

radiation (R_{it}) and CO₂ equivalent greenhouse gas concentrations $(CO_{2,t})$. The temperature and surface radiation data record time series at multiple surface stations and thereby conform to usual panel data with individual station and time series observations, whereas the CO₂ data varies only over the temporal dimension. Since a primary goal of empirical research with this data is to measure the recent historical impact of aggregate CO₂ on Earth's climatic temperature, the panel model framework necessarily involves the use of time and station level series in conjunction with possible communal variables that affect climate in aggregate. Such communal variables in the present case are aggregate CO₂ levels and aggregate solar radiation levels measured at the Earth's surface.

It is convenient in this application to use the same data as in Phillips et al. (2020), which is recorded over the 42-year period from 1964 to 2005 over 1484 land-based observation stations. Using this data enables comparisons of various nonlinear functional coefficient specifications with the linear specifications employed in Phillips et al. (2020). For example, we are able to assess whether the impact of CO_2 works nonlinearly through the functional coefficients or simply linearly as a common time effect regressor. For more information about the data, see Phillips et al. (2020) and Storelymo et al. (2016) and the references therein.³

Figure 1 plots the aggregated time series data⁴. An obvious feature of these aggregate data series are their nonstationarity. Trend characteristics of varying types are evident in the global temperature, radiation, and CO_2 series, with greater year-to-year volatility in temperature and radiation than in CO_2 . These series were modeled in Phillips et al. (2020) by allowing for stochastic and deterministic linear trends as well as linear cointegrating linkages among the three aggregate series. As might be expected, much greater variation occurs in the disaggregated station level data. Linear cointegrating regression analysis was used in Phillips et al. (2020) in studying the aggregate series and an asymptotic theory for the estimated coefficients was obtained, including asymptotics for a composite parameter that measures climate sensitivity to CO_2 .

In Magnus et al. (2011) and Storelvmo et al. (2016) disaggregated station-level data were employed, standard linear dynamic panel within group and GMM methods were used in estimation, and no attention was paid to possible nonstationarity in the data or nonlinearity in the relationships. The present application utilizes the nonparametric regression modeling methodology developed here, allowing for the presence of functional regression coefficients that depend

³For a general discussion of Earth's climate sensitivity to greenhouse gases and for references to recent work in this field of climate science, readers are also referred to Storelymo et al. (2018).

⁴Minor differences between the CO₂ graphic in Figure 1 and that shown in Phillips et al. (2020) arise because more decimal places are used here than in Phillips et al. (2020)

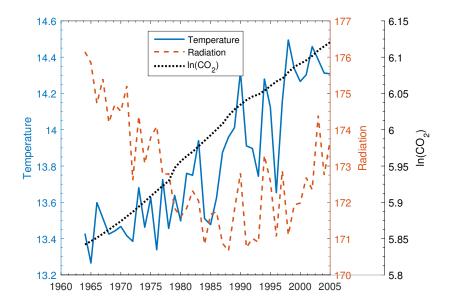


Figure 1: Time series plot of Station-averaged temperature (\overline{T}_t , °Celsius; blue solid), downward surface radiation (\overline{R}_t , Watts per m^2 ; red dashed) and logarithms of CO₂ (Pg: metric gigatons; black dotted) ranging from 1964 to 2005

on an aggregate variable with nonstationary trending characteristics. The goal of the application is to assess the impact of the global influences on Earth's temperature of CO_2 and surface (downwelling) solar radiation and to determine whether linear specifications of the type used in earlier research is justified. The implementation of this paper's methodology that follows specifically addresses nonstationarity in the aggregate data, so the tests and confidence intervals obtained in our empirics are supported by the theory of the present paper.

We first investigate the relation among these three variables using the aggregated time series data plotted in Figure 1. The nonstationarity in each of these variables is plainly evident in the figure and confirmed in the analysis reported in Phillips et al. (2020). Both \overline{T}_t and \overline{R}_t were found to be well characterized as stochastic (unit root) trend processes and CO₂ as a stochastic trend with drift. Upon normalization, these variables therefore satisfy the requirements of Assumptions 1-3⁵ and the limit theory of Theorem 4.3 holds.

To explore the sensitivity of temperature to CO_2 , earlier work in the literature has used linear regression of temperature on CO_2 via linear modeling or linear cointegration modeling, as in Phillips et al. (2020). To allow for a possibly nonlinear coefficient impact of CO_2 on temperature, where aggregate levels of downwelling radiation may potentially affect the impact

 $^{{}^{5}}$ In the case of CO₂, the corresponding limit process is a Brownian motion with drift.

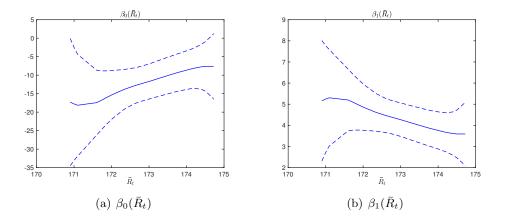


Figure 2: Estimated functional coefficients of model (6.1)

of CO_2 , we use the functional coefficient regression formulation

$$\overline{T}_t = \beta_0(\bar{R}_t) + \beta_1(\bar{R}_t)\ln(CO_{2,t}) + e_t, \tag{6.1}$$

where \overline{T}_t and \overline{R}_t denote the cross-station average of T_{it} and R_{it} , respectively. The estimated functional coefficients from local linear regression and the corresponding asymptotic 95% confidence bands based on the limit theory in Theorem 4.3 are plotted in Figure 2. The bandwidth used is $h = 2n^{-3/10}$, following the guidance obtained from simulation. The fitted functional coefficient estimates show that the intercept function $\beta_0(\overline{R}_t)$ exhibits an upward trend with radiation, suggesting that the level impact on temperature rises with solar radiation, as expected. On the other hand, the slope coefficient function $\beta_1(\overline{R}_t)$ exhibits a downward trend, suggesting lower correlation between temperature and CO₂ when radiation is higher. This outcome may be partly explained by the fact that downwelling solar radiation rises when atmospheric conditions are clearer with less pollutants (like sulfur dioxide) and in such cases the greenhouse gas effects of rising CO₂ on temperature may be attenuated because of greater infrared radiation into space and aerosol/cloud interactions (Wild, 2012).

To see whether the linear relation assumption between temperature and CO_2 is supported by the data, we consider the following partial linear model

$$\overline{T}_t = \beta_0(\bar{R}_t) + \beta_1 \ln(CO_{2,t}) + v_t.$$
(6.2)

The estimated curve of $\beta_0(\bar{R}_t)$ is plotted in Figure 3 with 95% confidence bands, and the estimate of β_1 is 4.20 with the 95% confidence interval $[3.47, 4.92]^6$. The estimated curve $\beta_0(\bar{R}_t)$ in Figure

⁶The confidence bands in Figure 3 and the confidence interval for β_1 may be inaccurate because the asymptotic theory for the model (6.2) with nonstationary data characteristics is presently unavailable in literature. According to the tests in Phillips et al. (2020), \bar{R}_t has a stochastic trend and $\ln(CO_{2,t})$ has a stochastic trend with drift.

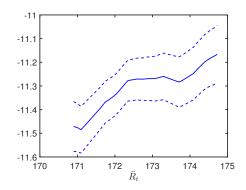


Figure 3: Estimated functional coefficient $\beta_0(\bar{R}_t)$ of model (6.2)

3 shows a clear upward trend, revealing strong positive effects from radiation to temperature. To test the constancy of $\beta_1(\bar{R}_t)$ in model (6.1), or equivalently, the linear relation assumption between temperature and CO₂, we employ a likelihood ratio test to test the null model of (6.2) against the alternative model of (6.1). The test gives a *p*-value of 0.52, suggesting acceptance of a linear relation between temperature and CO₂ that embodies the positive impact of radiation on temperature through the functional dependence on radiation of the intercept.

To further investigate the nature of the impact of radiation on temperature, we consider testing the constancy of $\beta_0(\bar{R}_t)$ in model (6.2). A likelihood ratio test gives a p-value of 0.019, suggesting rejection of the commonly used simple linear model $\bar{T}_t = \beta_0 + \beta_1 \ln(CO_{2,t}) + \epsilon_t$. This result strongly demonstrates the significant role of radiation on temperature. Moreover, from the estimated curve shown in Figure 3 for the intercept function, it seems that radiation has an approximate linear impact on temperature. We therefore proceed to test whether $\beta_0(\bar{R}_t)$ in model (6.2) can be accepted as a linear function of \bar{R}_t . That is, we test a linear model of the following form

$$\overline{T}_t = \alpha_0 + \alpha_1 \overline{R}_t + \beta_1 \ln(CO_{2,t}) + \varepsilon_t, \tag{6.3}$$

against the partial linear model in (6.2). Using a likelihood ratio test gives a *p*-value of 0.75, suggesting that the linear model specification in (6.3) is an adequate one to describe the dependence of temperature on radiation and CO₂. Furthermore, we employ the two test statistics proposed in Section 4.1 to test the null model of (6.3) against the FC model (6.1). Both statistics return *p*-values greater than 0.4, which again support the linear model specification in (6.3). The linear model in (6.3) has precisely the form of the global linear (cointegrating) relation among the variables that was used in Phillips et al. (2020).

These empirical findings show that functional coefficient regression models can be helpful in guiding and justifying parametric specifications when both nonstationary covariates and nonstationary regressors are present. The nonparametric regression results and functional specification tests obtained provide empirical support for the aggregate linear models that have recently been used in climate econometric research to study the impact on temperature of CO_2 greenhouse gases and downwelling solar radiation.

7 Conclusion

While this paper adds to the scope of the existing limit theory and widens the field of potential applications of nonlinear regressions with nonstationary time series, there is scope for further extension. Some additions that would extend the present theory involve relaxation of the mds condition on the equation error u_t , develop bias reduction methods, and cope with further induced endogeneity. In the context of time varying parameter cointegration, Phillips et al. (2017) developed a version of fully modified regression that worked successfully in that context. General forms of the regression model (4.1) with nonlinear functional coefficient vector $\beta(x_k)$ and stationary errors have considerably more complex elements and it seems that new methods may be needed to achieve these extensions. This work is left for future research.

Simulations are generally supportive of the functional coefficient limit theory in the presence of both a nonstationary regressor and smoothing covariate. But our findings reveal that finite sample performance is affected by reduced local signal strength and increased sensitivity to bandwidth choice. These issues are exacerbated in multiple regressor cases and in the use of local linear estimation. They arise from the random wandering nature of the covariate x_k and its functional interaction with the nonstationary regressor y_k . The combined impact of this dualsource nonstationarity in regression is to reduce kernel-weighted signal strength in the relevant estimation locality by virtue of the nonparametric treatment of the functional coefficient. Small bandwidths typically reduce the number of relevant observations and raise the risk of singularity in the locally weighted signal matrix. Increasing the bandwidth helps to resolve the ill-posed inversion but also raises bias in the regression. Thus, while the originating source differs from existing ill-posed inverse problems in econometrics, the effects turn out to be similar. Addressing this issue and the curse of dimensionality in nonstationary nonparametric regression is a further challenge for future research.

8 Proofs

Proof of Theorem 3.1. We only prove (3.1) since the joint convergence (3.2) is immediate after some routine notation changes in view of (2.5). We first assume that g(x) is bounded and continuous on R. This restriction will be removed later. Write

$$L_{1n,\epsilon} = \frac{1}{n} \sum_{k=1}^{n} g(Y_{nk}) \phi_{\epsilon}(X_{nk}) \int_{-\infty}^{\infty} f(x) dx,$$

$$L_{2n,\epsilon} = \frac{c_n}{n} \sum_{k=1}^{n} g(Y_{nk}) \int_{-\infty}^{\infty} f[c_n (X_{nk} + z\epsilon)] \phi(z) dz,$$

where $\phi_{\epsilon}(x) = \frac{1}{\epsilon\sqrt{2\pi}} \exp\left\{-\frac{x^2}{2\epsilon^2}\right\}$ and $\phi(x) = \phi_1(x)$. Recalling (2.5), it follows from the continuous mapping theorem and the continuity of $L_X(t, x)$ that

$$L_{1n,\epsilon} \quad \Rightarrow \quad \int_{0}^{1} g(Y_{t}) \phi_{\epsilon}(X_{t}) dt \int_{-\infty}^{\infty} f(x) dx, \quad (\text{as } n \to \infty)$$

$$= \quad \int_{0}^{1} \int_{-\infty}^{\infty} g(Y_{t}) \phi(x) L_{X}(dt, \epsilon x) dx dt \int_{-\infty}^{\infty} f(x) dx$$

$$\to_{a.s.} \quad \int_{0}^{1} g(Y_{t}) L_{X}(dt, 0) dt \int_{-\infty}^{\infty} f(x) dx = \mathbb{S}, \quad \text{as } \epsilon \to 0$$

Result (3.1) will follow if we prove: for any $\epsilon > 0$,

$$L_{1n,\epsilon} - L_{2n,\epsilon} = o_P(1), \tag{8.1}$$

and, as $n \to \infty$ followed by $\epsilon \to 0$,

$$S_n - L_{2n,\epsilon} = o_P(1). \tag{8.2}$$

We start with some basic preliminaries before proving (8.1) and (8.2). Recall A1 and $\limsup_{t\to\infty} t^{\delta} |\mathbb{E}e^{it\epsilon_0}| < \infty$ for some $\delta > 0$. It follows from Theorem 2.18 of Wang (2015) that, for all $k \ge 1$, x_k/d_k has a density $p_k(x)$ which is uniformly bounded by a constant C and, conditional on $\mathcal{F}_j = \sigma(\epsilon_j, \epsilon_{j-1}, ...), (x_k - x_j)/d_{k-j}$ has a $p_{kj}(x)$ satisfying

$$\sup_{x} |p_{kj}(x+u) - p_{kj}(x)| \le C \min\{|u|, 1\},$$
(8.3)

for all $j \ge 1$ and $k - j \ge n_0$ for some $n_0 \ge 1$. Using these facts, for any integrable function l(x)and $a_n > 0$, we have

$$\mathbb{E}|l(a_n X_{nk})| \leq C a_n^{-1}(d_n/d_k) \int |l(x)| dx, \qquad (8.4)$$

and

$$\begin{aligned} & \left| \mathbb{E} \left(\left\{ l(a_n X_{nk}) - l[a_n(X_{nk} + z\epsilon)] \right\} \mid \mathcal{F}_j \right) \right| \\ &= \left| \int_{-\infty}^{\infty} \left\{ l(c_n X_{nj} + \frac{a_n d_{k-j}}{d_n} y) - l\left[(a_n X_{nj} + z\epsilon) + \frac{c_n d_{k-j}}{d_n} y \right] \right\} p_{kj}(y) dy \right| \\ &\leq C a_n^{-1} \left(d_n / d_{k-j} \right) \int_{-\infty}^{\infty} \left| l(y) \right| \left| p_{kj} \left(\frac{y - a_n X_{nj}}{a_n d_{k-j} / d_n} \right) - p_{kj} \left(\frac{y - a_n (X_{nj} + z\epsilon)}{a_n d_{k-j} / d_n} \right) \right| dy \end{aligned}$$

$$\leq Ca_n^{-1}(d_n/d_{k-j})\min\{1, d_n|z|\epsilon/d_{k-j}\},\tag{8.5}$$

for all $j \ge 1$ and $k - j \ge n_0$.

Return to the proofs of (8.1) and (8.2). (8.1) is simple. In fact, by the boundedness of g(x) and the fact that

$$L_{2n,\epsilon} = \frac{1}{n} \sum_{k=1}^{n} g(Y_{nk}) \int_{-\infty}^{\infty} f(y) \phi_{\epsilon}(y/c_n - X_{nk}) dy,$$

it follows from (8.4) with $a_n = 1$ that, for any $\epsilon > 0$,

$$\begin{split} \mathbb{E} \left| L_{1n,\epsilon} - L_{2n,\epsilon} \right| &\leq \frac{C}{n} \sum_{k=1}^{n} \int_{-\infty}^{\infty} f(y) \mathbb{E} \left| \phi_{\epsilon}(y/c_{n} - X_{nk}) - \phi_{\epsilon}(X_{nk}) \right| dy \\ &\leq \frac{Cd_{n}}{n} \sum_{k=1}^{n} d_{k}^{-1} \int_{-\infty}^{\infty} f(y) \int_{-\infty}^{\infty} |\phi_{\epsilon}(y/c_{n} - x) - \phi_{\epsilon}(x)| dx \, dy \\ &\leq \frac{Cd_{n}}{n} \sum_{k=1}^{n} d_{k}^{-1} \int_{-\infty}^{\infty} f(y) \left[I(|y| \geq \sqrt{c_{n}}) + (\epsilon c_{n})^{-1/2} \right] dy \\ &\leq \frac{Cd_{n}}{n} \sum_{k=1}^{n} d_{k}^{-1} \left[\int_{|y| \geq \sqrt{c_{n}}} f(y) dy + (\epsilon c_{n})^{-1/2} \int f(y) dy \right] \\ &\to 0, \end{split}$$

yielding (8.1).

We next consider (8.2). First note that, by the tightness of $\{Y_{n,[nt]}\}_{0 \le t \le 1}$ and continuity of g(x),

$$\max_{1 \le j \le n/m} \max_{(j-1)m+1 \le k \le jm} |g(Y_{nk}) - g(Y_{n,(j-1)m+1})| = o_P(1),$$
(8.6)

as $n \to \infty$ followed by $\epsilon \to 0$, where $m = \lfloor n/K_{\epsilon} \rfloor$ and $K_{\epsilon} \to \infty$ as $\epsilon \to 0$. We may take $K_{\epsilon} \to \infty$ sufficiently slow so that $\epsilon^{\eta}K_{\epsilon} \to 0$ for any $\eta > 0$.

Let $T_n = \lfloor n/m \rfloor$. We may write

$$S_{n} = \frac{c_{n}}{n} \sum_{j=1}^{T_{n}} \sum_{k=(j-1)m+1}^{jm} g(Y_{nk}) f(c_{n}X_{nk}) + S_{2n,\epsilon}$$

$$= \frac{c_{n}}{n} \sum_{j=1}^{T_{n}} g(Y_{n,(j-1)m+1}) \sum_{k=(j-1)m+1}^{jm} f(c_{n}X_{nk})$$

$$+ \frac{c_{n}}{n} \sum_{j=1}^{T_{n}} \sum_{k=(j-1)m+1}^{jm} \left[g(Y_{nk}) - g(Y_{n,(j-1)m+1}) \right] f(c_{n}X_{nk}) + S_{2n,\epsilon}$$

$$:= \frac{c_{n}}{n} \sum_{j=1}^{T_{n}} g(Y_{n,(j-1)m+1}) \sum_{k=(j-1)m+1}^{jm} f(c_{n}X_{nk}) + S_{1n,\epsilon} + S_{2n,\epsilon}, \quad (8.7)$$

where

$$|S_{2n,\epsilon}| \leq C \frac{c_n}{n} \sum_{k=T_n m+1}^n |f(c_n X_{nk})|.$$

It follows from (8.4) with $a_n = c_n$ that

$$\mathbb{E}|S_{2n,\epsilon}| \leq C n^{-1} \sum_{k=n-m}^{n} d_n/d_k \leq C_1 m/n \leq C_1 K_{\epsilon}^{-1},$$

i.e., $S_{2n,\epsilon} \to_P 0$ as $n \to \infty$ followed by $\epsilon \to 0$. Similarly, we have $\frac{c_n}{n} \sum_{k=1}^n |f(c_n X_{nk})| = O_P(1)$, from which it follows from (8.6) that

$$|S_{1n,\epsilon}| \le \max_{1 \le j \le n/m} \max_{(j-1)m+1 \le k \le jm} |Y_{nk} - Y_{n,(j-1)m+1}| \frac{c_n}{n} \sum_{k=1}^n |f(c_n X_{nk})| \to_P 0,$$

Taking these estimates into (8.7), we obtain

$$S_n = \frac{c_n}{n} \sum_{j=1}^{T_n} g(Y_{n,(j-1)m+1}) \sum_{k=(j-1)m+1}^{jm} f(c_n X_{nk}) + S_{n,\epsilon},$$
(8.8)

where $S_{n,\epsilon} = o_P(1)$ as $n \to \infty$ followed by $\epsilon \to 0$. Similarly, we have

$$L_{2n,\epsilon} = \frac{c_n}{n} \sum_{j=1}^{T_n} g(Y_{n,(j-1)m+1}) \sum_{k=(j-1)m+1}^{jm} \int_{-\infty}^{\infty} f[c_n (X_{nk} + z\epsilon)] \phi(z) dz + L_{n,\epsilon}, \quad (8.9)$$

where $L_{n,\epsilon} = o_P(1)$ as $n \to \infty$ followed by $\epsilon \to 0$.

In terms of (8.8) - (8.9), the boundedness of g(x) and $\int \phi(z)dz = 1$, result (8.2) will follow if we prove:

$$\frac{c_n}{n} \sum_{j=1}^{T_n} |I_{jm}| \to 0,$$
 (8.10)

as $n \to \infty$ followed by $\epsilon \to 0$, where

$$I_{jm} = \int_{-\infty}^{\infty} \sum_{k=(j-1)m+1}^{jm} \left\{ f(c_n X_{nk}) - f[c_n (X_{nk} + z\epsilon)] \right\} \phi(z) dz.$$

The proof of (8.10) is similar to (2.69) of Wang (2015), but with different details. An outline is given as follows. Write

$$Z_{nk}(z) = f(c_n X_{nk}) - f[c_n (X_{nk} + z\epsilon)].$$

Using (8.4) and (8.5), uniformly for all $z \in R$,

$$\sum_{k=(j-1)m+1}^{jm} \left[\mathbb{E} \left| Z_{nk}(z) \right| + \mathbb{E} Z_{nk}^2(z) \right] \le C c_n^{-1} d_n \sum_{k=(j-1)m+1}^{jm} d_k^{-1}$$

$$\leq C c_n^{-1} m d_n / d_m \leq C c_n^{-1} m K_{\epsilon}^{1-\delta}$$

$$(8.11)$$

due to (2.2), and for any $|z| \leq \log^{-1} \epsilon$ (letting $\sum_{k=i}^{j} = 0$ if i > j) and $i \geq (j-1)m$,

$$\begin{split} \sum_{k=i+1}^{i+n_0} \left| \mathbb{E} \left\{ Z_{nk}(z) \, Z_{ni}(z) \right\} \right| &\leq 2 \Big[\sum_{k=i+1}^{i+n_0} \mathbb{E} Z_{nk}^2(z) + n_0 \mathbb{E} Z_{ni}^2(z) \Big], \\ \sum_{k=i+n_0+1}^{jm} \left| E \{ Z_{nk}(z) \, Z_{ni}(z) \} \right| \\ &\leq \mathbb{E} \left\{ |Z_{ni}(z)| \Big(\sum_{k=i+n_0+1}^{(j-1)m+\epsilon m} + \sum_{k=(j-1)m+\epsilon m}^{jm} \Big) \big| \mathbb{E} \left(Z_{nk}(z) \mid \mathcal{F}_i \right) \big| \right\} \\ &\leq C \, c_n^{-2} \left(d_n/d_i \right) \Big[\sum_{k=1}^{\epsilon m} d_n/d_k + \epsilon \, \log^{-1} \epsilon \, \sum_{k=1+\epsilon m}^{m} (d_n/d_k)^2 \Big] \\ &\leq C \, c_n^{-2} \left(d_n/d_i \right) \Big[\epsilon \, m \, d_n/d_{\epsilon m} + \epsilon \, m \, \log^{-1} \epsilon \, (d_n/d_m) \, (d_n/d_{\epsilon m}) \Big] \\ &\leq C \, c_n^{-2} \left(d_n/d_i \right) m \, \epsilon^{\delta} \log^{-1} \epsilon \, K_{\epsilon}^{2(1-\delta)}, \end{split}$$

where we have used the facts: $d_n/d_m \leq C (n/m)^{1-\delta} \leq C K_{\epsilon}^{1-\delta}$ and

$$d_n/d_{\epsilon m} \le C \, \epsilon^{\delta-1} (n/m)^{1-\delta} \le C \, \epsilon^{\delta-1} \, K_{\epsilon}^{1-\delta},$$

due to (2.2). Consequently, for any $|z| \leq \log^{-1} \epsilon$ and $1 \leq j \leq T_n$, we have

$$\Lambda_{n,j}(\epsilon) \equiv \frac{c_n^2}{n^2} \mathbb{E} \left[\sum_{k=(j-1)m+1}^{jm} Z_{nk}(z) \right]^2 \\
\leq \frac{c_n^2}{n^2} \sum_{k=(j-1)m+1}^{jm} \mathbb{E} Z_{nk}^2(z) + \frac{2 c_n^2}{n^2} \sum_{i=(j-1)m+1}^{jm} \sum_{k=i+1}^{jm} \left| \mathbb{E} \left\{ Z_{nk}(z) Z_{ni}(z) \right\} \right| \\
\leq C c_n n^{-2} m \left(d_n/d_{jm} \right) + C n^{-2} m \epsilon^{\delta} \log^{-1} \epsilon K_{\epsilon}^{2(1-\delta)} \sum_{k=(j-1)m+1}^{jm} d_n/d_i \\
\leq C c_n n^{-2} m K_{\epsilon}^{1-\delta} + C n^{-2} m^2 \epsilon^{\delta} \log^{-1} \epsilon K_{\epsilon}^{3(1-\delta)}.$$
(8.12)

Using (8.11) - (8.12) and recalling the fact that $K_{\epsilon} \to \infty$ is so slow so that $\epsilon^{\eta} K_{\epsilon} \to 0$ for any $\eta > 0$, we have

$$\begin{aligned} &\frac{c_n}{n} \sum_{j=1}^{T_n} \mathbb{E} \left| I_{jm} \right| \\ &\leq \sum_{j=1}^{T_n} \int_{-\infty}^{\infty} \frac{c_n}{n} \mathbb{E} \left| \sum_{k=(j-1)m+1}^{jm} Z_{nk}(z) \right| \phi(z) \, dz \\ &\leq \sum_{j=1}^{T_n} \int_{|z| \ge \log^{-1} \epsilon} \frac{c_n}{n} \mathbb{E} \left| \sum_{k=(j-1)m+1}^{jm} Z_{nk}(z) \right| \phi(z) \, dz + \int_{|z| \le \log^{-1} \epsilon} \Lambda_{n,j}^{1/2}(\epsilon) \phi(z) \, dz \end{aligned}$$

$$\leq C K_{\epsilon}^{1-\delta} \int_{|z| \ge \log^{-1} \epsilon} \phi(z) \, dz + C \, \epsilon^{\delta/2} \log^{-1/2} \epsilon \, K_{\epsilon}^{3(1-\delta)/2} \to 0,$$

as $n \to \infty$ followed by $\epsilon \to 0$. This proves (8.10), and completes the proof of (3.1) under the additional assumption that g(x) is bounded on R.

Finally, we remove the additional restriction on the boundedness of g(x). For each N > 0, $g_N(x) = g(x)\xi_N(x)$ with

$$\xi_N(x) = \begin{cases} 1 & |x| \le N \\ 2 - |x|/N & N < |x| < 2N \\ 0 & |x| \ge 2N \end{cases}$$

Let $S_{n,N} = \frac{c_n}{n} \sum_{k=1}^n g_N(Y_{nk}) f(c_n X_{nk})$. Since $g_N(x)$ is bounded and continuous, the first part proof yields that, for each N > 0,

$$S_{n,N} \to_D \mathbb{S}^N := \int_0^1 g_N(Y_s) L_X(ds,0) \int_{-\infty}^\infty f(t) dt.$$

This imples (3.1) without assuming the boundedness of g(x) since

$$\mathbb{P}\left(S_n \neq S_{n,N}\right) + \mathbb{P}\left(\mathbb{S} \neq \mathbb{S}^N\right)$$

$$\leq \mathbb{P}\left(\max_{1 \leq k \leq n} |Y_{nk}| \geq N\right) + \mathbb{P}\left(\sup_{0 \leq t \leq 1} |Y_t| \geq N\right) \to 0,$$

as $n \to \infty$ followed by $N \to \infty$, due to the facts that $Y_{n,[nt]} \Rightarrow Y_t$ on $D_{\mathbb{R}}[0,1]$ and that the limit Gaussian process Y_t is path continuous. The proof of Theorem 3.1 is now complete. \Box

Proof of Corollary 3.1. As in Theorem 3.1, without loss of generality, we assume that g(x) is bounded and continuous. Recall $\tilde{f}_1(x) = \mathbb{E}f_1(x, \lambda_m, ..., \lambda_0)dx$ and write

$$R_n = \frac{c_n}{n} \sum_{k=1}^n g(Y_{nk}) \left[f_1(c_n X_{nk}, \lambda_k, ..., \lambda_{k-m}) - \tilde{f}_1(c_n X_{nk}) \right].$$

Since $\tilde{f}_1(x)$ is bounded and integrable, by Theorem 3.1, (3.6) will follow if we prove:

$$R_n = o_P(1).$$
 (8.13)

To this end, we first note that (8.4) can be extended to include certain stationary variables, i.e., the following result still holds:

$$\mathbb{E}|l(a_n X_{nk}, \lambda_k, ..., \lambda_{k-m})| \leq C a_n^{-1}(d_n/d_k) \int \mathbb{E}|l(x, \lambda_m, \lambda_{m-1}, ..., \lambda_0)| dx,$$

for any $k \ge m + m_0$ and some fixed $m_0 > 0$. See, Lemma 7.1 of Wang et al. (2021) for instance. Now, the same argument as in the proof of (8.7) yields that

$$R_n = \frac{c_n}{n} \sum_{j=1}^{T_n} g(Y_{n,(j-1)m+1}) \sum_{k=(j-1)m+1}^{jm} \left[f_1(c_n X_{nk}, \lambda_k, ..., \lambda_{k-m}) - \tilde{f}_1(c_n X_{nk}) \right]$$

$$+R_{n,K},$$

:= $\frac{m}{n} \sum_{j=1}^{T_n} g(Y_{n,(j-1)m+1}) \frac{c_n}{m} A_{mj} + R_{n,K}$ (8.14)

where $m = \lfloor n/K \rfloor$, $T_n = \lfloor n/m \rfloor$ and $R_{n,K} \to_P 0$, as $(n, K)_{seq} \to \infty$. As in the proof of (7.37) with i = 2 in Wang et al. (2021), we have

$$\frac{c_n}{m} \mathbb{E}|A_{mj}| \le \left(\mathbb{E}|\frac{c_n}{m} A_{mj}|^2\right)^{1/2} \to 0,$$

uniformly for $1 \leq j \leq T_n \leq K+1$ as $(n, K)_{seq} \to \infty$. It follows from the boundedness of g(x) that

$$\frac{m}{n} \sum_{j=1}^{T_n} |g(Y_{n,(j-1)m+1})| \mathbb{E} |\frac{c_n}{m} A_{mj}| \le C \max_{1 \le j \le K+1} \frac{c_n}{m} \mathbb{E} |A_{mj}| \to 0,$$

i.e., $\frac{m}{n} \sum_{j=1}^{T_n} g(Y_{n,(j-1)m+1}) \frac{c_n}{m} A_{mj} \to_P 0$, as $(n, K)_{seq} \to \infty$. Taking this estimate into (8.14), we obtain (8.13), and also completes the proof of Corollary 3.1.

Proof of Theorem 3.2. We only prove (3.8) and assume $c'_n = 0$. The extension to general c'_n is standard (e.g., Wang and Phillips (2009a)) and (3.7) is similar except simpler. Note that $M_{1n} = \sum_{k=1}^{n} m_{nk} u_k$, where $m_{nk} = \left(\frac{c_n}{n}\right)^{1/2} g(Y_{nk}) f_1(c_n X_{nk}, \lambda_k, ..., \lambda_{k-m})$ depending only on $\lambda_k, \lambda_{k-1}, ...$ We may establish (3.8) by using the extended martingale limit theorem given in Wang (2014). To this end, let $\tilde{g}_{\eta}(x) = |g(x)|^{2+\eta}$ and $\tilde{f}_{\eta}(x, y) = |f_1(x, y)|^{2+\eta}$. Due to $\mathbf{A5}(\mathbf{i})$, there exists a bounded and integrable function $\tilde{T}(x)$ so that, for any $-1 \leq \eta \leq 1/\beta$,

$$\left|\tilde{f}_{\eta}(x,y)\right| \leq \tilde{T}(x)(1+|y|^{(2+\eta)\beta}),$$

i.e., A5(i) still holds if we replace f_1 by \tilde{f}_{η} and β by $(2 + \eta)\beta$. Since $\tilde{g}_{\eta}(x)$ is still continuous, it follows from Corollary 3.1 (with g and f_1 replaced by \tilde{g}_{η} and \tilde{f}_{η} , respectively) that

$$\left(\frac{1}{\sqrt{n}}\sum_{k=1}^{[nt]}\epsilon_k, \ \frac{1}{\sqrt{n}}\sum_{k=1}^{[nt]}\epsilon_{-k}, \ X_{n,[nt]}, \ Y_{n,[nt]}, \frac{c_n}{n}\sum_{k=1}^n \tilde{g}_\eta(Y_{nk})\tilde{f}_\eta(c_n X_{nk}, \lambda_k, ..., \lambda_{k-m})\right)$$

$$\Rightarrow \left(B_t, \ B_{-t}, \ X_t, \ Y_t, \int_0^1 \tilde{g}_\eta(Y_s)dL_X(s,0) \mathbb{E}\tilde{f}_\eta(x, \lambda_m, \lambda_{m-1}, ..., \lambda_0)dx\right),$$
(8.15)

for any $-1 \leq \eta \leq 1/\beta$. Consequently, it is readily seen that

$$\max_{1 \le k \le 1} |m_{nk}| \le \left[\left(\frac{c_n}{n} \right)^{1+1/(2\beta)} \sum_{k=1}^n \tilde{g}_{1/\beta}(Y_{nk}) \tilde{f}_{1/\beta} \left(c_n \, X_{nk}, \lambda_k, \dots, \lambda_{k-m} \right) \right]^{2\beta/(1+2\beta)} = o_P(1)$$

and

$$\frac{1}{\sqrt{n}}\sum_{k=1}^{n}|m_{nk}| = c_n^{-1/2}\frac{c_n}{n}\sum_{k=1}^{n}\tilde{g}_{-1}(Y_{nk})\tilde{f}_{-1}(c_n X_{nk},\lambda_k,...,\lambda_{k-m}) = o_P(1),$$

due to $c_n \to \infty$ and $c_n/n \to 0$. Result (3.8) now follows from Theorem 2.1 of Wang (2014). \Box

Proof of Theorem 4.1. We first prove (4.3). Let $D_n = \sum_{k=1}^n y_k y_k^T K[(x_k - x)/h]$. We have

$$\hat{\beta}_n(x) - \beta(x) - hL_{1n}\beta'(x) = D_n^{-1}\sum_{k=1}^n y_k K\left(\frac{x_k - x}{h}\right)u_k + D_n^{-1}R_n, \quad (8.16)$$

where, under A6(i),

$$||R_n|| \leq \sum_{k=1}^n ||y_k y_k^T|| \left| \left| \beta (x_k) - \beta(x) - \beta'(x)(x_k - x) \right| \right| K[(x_k - x)/h] \\ \leq C h^{1+\nu} \sum_{k=1}^n ||y_k y_k^T|| K\left(\frac{x_k - x}{h}\right).$$

Let $X_{nk} = x_k/d_n$, $\tilde{Y}_{nk} = y_k/\sqrt{n}$ and $c_n = d_n/h$. Recall that $Y_{nk} = \alpha^T \tilde{Y}_{nk}$ where $\alpha \in R^q$ (e.g., see **A2'**). By Theorem 3.2 and the continuous mapping theorem, we have

$$\frac{c_n}{n^2} \alpha^T D_n \alpha = \frac{c_n}{n} \sum_{k=1}^n Y_{nk}^2 K[c_n(X_{nk} - x/d_n)] \to_D \int_0^1 Y_t^2 L_X(dt, 0), \quad (8.17)$$

indicating that $||D_n^{-1}|| = O_P(c_n/n^2)$ due to the fact that

$$\mathbb{P}\Big(\int_0^1 Y_t^2 L_X(dt,0) \neq 0\Big) = 1, \text{ for any } \alpha \in \mathbb{R}^d \text{ and } \alpha \neq 0,$$
(8.18)

by using (2.3) and (2.4). Similarly, when $c_n \to \infty$ and $c_n/n \to 0$, it follows from Theorem 3.2 that

$$\frac{c_n}{n^2} \sum_{k=1}^n ||y_k \, y_k^T|| K\left(\frac{x_k - x}{h}\right) = O_P(1),$$

and, jointly with (8.17),

$$\left(\frac{c_n}{n^2}\right)^{1/2} \sum_{k=1}^n \alpha^T y_k K\left(\frac{x_k - x}{h}\right) u_k = \left(\frac{c_n}{n}\right)^{1/2} \sum_{k=1}^n Y_{nk} K[c_n(X_{nk} - x/d_n)] u_k$$

$$\to_D \left[\int_0^1 Y_t^2 L_X(dt, 0)\right]^{1/2} \mathcal{N}(0, \sigma_\beta^2), \qquad (8.19)$$

and, jointly with (8.17),

$$\frac{c_n}{n^2} \sum_{k=1}^n (\alpha^T y_k)^2 K_1[(x_k - x)/h] = \frac{c_n}{n} \sum_{k=1}^n Y_{nk}^2 K_1[c_n(X_{nk} - x/d_n)] \rightarrow_D \int_0^1 Y_t^2 L_X(dt, 0) \int K_1(s) ds.$$
(8.20)

As a consequence, we have $D_n^{-1} R_n = O_P(h^{1+\nu})$,

$$D_n^{-1} \sum_{k=1}^n y_k u_k K\left(\frac{x_k - x}{h}\right) = O_P\left[(c_n/n^2)^{1/2}\right] = O_P\left[(d_n/n^2h)^{1/2}\right] = o_P(h)$$

whenever $\min\{nh^2, nh/d_n\} \to \infty$, and $L_{1n} \to_P \mathbb{I} \int sK(s)ds$ where \mathbb{I} is an identity matrix. Taking these estimates into (8.16), we obtain (4.3).

We next prove (4.4). Similar to (8.16), we have

$$D_n^{1/2} \left[\hat{\beta}_n \left(x \right) - \beta \left(x \right) - h L_{1n} \beta'(x) - \frac{1}{2} h^2 L_{2n} \beta''(x) \right]$$

= $D_n^{-1/2} \sum_{k=1}^n y_k u_k K \left(\frac{x_k - x}{h} \right) + D_n^{-1/2} R_{1n},$ (8.21)

where, under A6(ii),

$$\begin{aligned} ||R_n|| &\leq \sum_{k=1}^n ||y_k y_k^T|| \left| \left| \beta \left(x_k \right) - \beta (x) - \beta' (x) (x_k - x) - \frac{1}{2} \beta'' (x) (x_k - x)^2 \right| \right| K[(x_k - x)/h] \\ &\leq C h^{2+\nu} \sum_{k=1}^n ||y_k y_k^T|| K\left(\frac{x_k - x}{h}\right), \end{aligned}$$

i.e., whenever $n^2 h^{5+2\nu}/d_n \to 0$,

$$||D_n^{-1/2} R_{1n}|| \le O_P(1) h^{2+\nu} (n^2 h/d_n)^{1/2} = o_P(1).$$

Since (8.19) holds jointly with (8.17), result (4.4) follows from (8.21) and the continuous mapping theorem. The proof of Theorem 4.1 is now complete.

Proof of Theorem 4.2. Since $\hat{\beta}_L(x) = (V_{n0} - V_{n1}V_{n2}^{-1}V_{n1})^{-1} \sum_{k=1}^n [I - V_{n1}V_{n2}^{-1}(x_k - x)] y_k z_k K\left(\frac{x_k - x}{h}\right)$, we have

$$\sum_{k=1}^{n} \left[I - V_{n1} V_{n2}^{-1}(x_k - x) \right] y_k y_k^T K[(x_k - x)/h](x_k - x)$$

=
$$\sum_{k=1}^{n} y_k y_k^T K[(x_k - x)/h](x_k - x) - V_{n1} V_{n2}^{-1} \sum_{k=1}^{n} y_k y_k^T K[(x_k - x)/h](x_k - x)^2 = 0,$$

where $V_{nj} = \sum_{k=1}^{n} y_k y_k^T K\left(\frac{x_k-z}{h}\right) (x_k-x)^j$ for j=0,1 and 2. Then, similar to $\hat{\beta}_n(x)$, we may write

$$\widehat{\beta}_L(x) - \beta(x) - \frac{1}{2}h^2\beta''(x)\int s^2 K(s)ds = \Delta_n^{-1} \left[P_n + \frac{1}{2}h^2 T_n\beta''(x) + R_{2n} \right], \quad (8.22)$$

where $\Delta_n = V_{n0} - V_{n1}V_{n2}^{-1}V_{n1}$,

$$P_n = \sum_{k=1}^n \left[I - V_{n1} V_{n2}^{-1}(x_k - x) \right] y_k K[(x_k - z)/h] u_k,$$

$$T_n = \sum_{k=1}^n \left[I - V_{n1} V_{n2}^{-1}(x_k - x) \right] y_k y_k^T K_2[(x_k - x)/h] - \Delta_n \int s^2 K(s) ds$$

$$= \sum_{k=1}^n \left[I - V_{n1} V_{n2}^{-1}(x_k - x) \right] y_k y_k^T \widetilde{K}_2[(x_k - x)/h],$$

with $K_j(s) = s^j K(s), j = 1, 2$, and $\widetilde{K}_2(s) = K_2(s) - K(s) \int K_2(t) dt$, and, under A6(ii),

$$\begin{aligned} ||R_{2n}|| &\leq \sum_{k=1}^{n} ||y_k y_k^T|| \, || \left[I - V_{n1} V_{n2}^{-1}(x_k - x) \right] || \\ &\times \left| \left| \beta \left(x_k \right) - \beta(x) - \beta'(x)(x_k - x) - \frac{1}{2} \beta''(x)(x_k - x)^2 \right| \right| K[(x_k - x)/h] \\ &\leq C \, h^{2+\nu} \sum_{k=1}^{n} ||y_k y_k^T|| \, || \left[I - V_{n1} V_{n2}^{-1}(x_k - x) \right] || K[(x_k - x)/h]. \end{aligned}$$

We can now use Proposition 4.1, together with some similar arguments to those given in the proof of Theorem 4.1, to establish (4.9). Write $D_n = \sum_{k=1}^n y_k y_k^T K[(x_k - x)/h]$ and

$$D_{jn} = \sum_{k=1}^{n} y_k y_k^T K_j[(x_k - x)/h], \quad j = 1, 2.$$

As in the proof of Theorem 4.1, we have $D_n^{-1} + D_{2n}^{-1} = O_P(d_n/n^2h)$ and, for any function l(x) having finite support,

$$\sum_{k=1}^{n} y_k y_k^T l[(x_k - x)/h] = O_P(n^2 h/d_n),$$

$$\sum_{k=1}^{n} y_k l[(x_k - x)/h] u_k = O_P[(n^2 h/d_n)^{1/2}].$$

These facts, together with Proposition 4.1 (e.g., $D_{1n} = O_P \left[\sqrt{n} \left(\frac{n^2 h}{d_n} \right)^{1/2} \right]$ as $\int K_1(t) dt = 0$ and $nh^4 \to 0$), yield that

$$\Delta_{n} = h^{2} D_{2n} D_{n} - h^{2} D_{1n}^{2} = h^{2} D_{2n} D_{n} \Big[1 + O_{P} \big(d_{n}/nh \big) \Big], \qquad (8.23)$$

$$P_{n} = h^{2} D_{2n} \sum_{k=1}^{n} y_{k} K[(x_{k} - x)/h] u_{k} - h^{2} D_{1n} \sum_{k=1}^{n} y_{k} K_{1}[(x_{k} - x)/h] u_{k}$$

$$= h^{2} D_{2n} \Big[\sum_{k=1}^{n} y_{k} K[(x_{k} - x)/h] u_{k} - O_{P}(n^{1/2}) \Big] \qquad (8.24)$$

$$T_{n} = \sum_{k=1}^{n} \Big[I - V_{n1} V_{n2}^{-1}(x_{k} - x) \Big] y_{k} y_{k}^{T} \widetilde{K}_{2}[(x_{k} - x)/h] \Big]$$

$$= h^{2} D_{2n} \sum_{k=1}^{n} y_{k} y_{k}^{T} \widetilde{K}_{2}[(x_{k} - x)/h] - h^{2} D_{1n} \sum_{k=1}^{n} y_{k} y_{k}^{T} \widetilde{K}_{2}[(x_{k} - x)/h]$$

$$[\widehat{K}_{2}(x) = x \widetilde{K}_{2}(x) \text{ and recall } \int \widetilde{K}_{2}(t) dt = 0]$$

$$= h^{2} D_{2n} O_{P} [\sqrt{n} (n^{2} h/d_{n})^{1/2}], \qquad (8.25)$$

and

$$||R_{2n}|| \leq C h^{2+\nu} \sum_{k=1}^{n} ||y_k y_k^T|| || \left[I - V_{n1} V_{n2}^{-1}(x_k - x) \right] || K\left(\frac{x_k - x}{h}\right)$$

$$\leq C h^{2+\nu} \left[h^2 ||D_{2n}|| + h^2 ||D_{1n}|| \right] \sum_{k=1}^n ||y_k y_k^T|| K\left(\frac{x_k - x}{h}\right)$$

$$\leq h^2 ||D_{2n}|| O_P \left[h^{2+\nu} \left(n^2 h/d_n \right) \right].$$
(8.26)

Taking these estimates into (8.22), we obtain that

$$D_n^{1/2} [\widehat{\beta}_L(x) - \beta(x) - \frac{1}{2} h^2 \beta''(x) \int s^2 K(s) ds]$$

$$= \frac{D_n^{-1/2}}{1 + O_P(d_n/nh)} \Big\{ \sum_{k=1}^n y_k K[(x_k - x)/h] u_k + O_P[h^{2+\nu} (n^2 h/d_n)] + O_P(n^{1/2}) + O_P[\sqrt{n}h^2 (n^2 h/d_n)^{1/2}] \Big\}$$

$$= \frac{D_n^{-1/2}}{1 + O_P(d_n/nh)} \sum_{k=1}^n y_k K[(x_k - x)/h] u_k + O_P[(n^2 h^{5+2\nu}/d_n)^{1/2}] + O_P(\sqrt{n}h^2) + O_P[(d_n/nh)^{1/2}]$$

$$\to_D \quad \sigma_\beta \mathbb{N}_d, \qquad (8.27)$$

for any h satisfying $n^2 h^{5+2\nu}/d_n \to 0$, $nh^4 \to 0$ and $nh/d_n \to \infty$, i.e., we have (4.9). The proof of Theorem 4.2 is now complete.

Proof of Proposition 4.1. It suffices to show that, for any $\alpha \in \mathbb{R}^q$,

$$A_n := \alpha^T S_{n,l} \alpha = \sum_{k=1}^n Y_k^2 l[(x_k - x)/h] = O_P[(nh/d_n)^{1/2}], \qquad (8.28)$$

where $Y_k = \alpha^T y_k / \sqrt{n}$. We start with some preliminaries. First recall that, conditional on $\mathcal{F}_j = \sigma(\epsilon_j, \epsilon_{j-1}, ...), (x_k - x_j) / d_{k-j}$ has a bounded density function $p_{kj}(x)$ satisfying (8.3) for all $j \ge 1$ and $k - j \ge n_0$ for some $n_0 \ge 1$ as seen in the proof of Theorem 3.1. This yields that, for all $j \ge 1$ and $k - j \ge n_0$,

$$\mathbb{E}(l[(x_k-x)/h]|\mathcal{F}_j) = \int l\left(\frac{yd_{k-j}}{h} + \frac{x_j-x}{h}\right) p_{kj}(y)dy$$
$$= \frac{h}{d_{k-j}} \int l(y) p_{kj}\left(\frac{yh}{d_{k-j}} - \frac{x_j-x}{h}\right)dy.$$

Now, by using (8.3) and $\int l(y)dy = 0$, we have

$$\begin{aligned} \left| \mathbb{E} \left(l[(x_k - x)/h] | \mathcal{F}_j \right) \right| \\ &\leq \frac{h}{d_{k-j}} \int l(y) \left| p_{kj} \left(\frac{yh}{d_{k-j}} - \frac{x_j - x}{h} \right) - p_{kj} \left(- \frac{x_j - x}{h} \right) \right| dy \\ &\leq C \frac{h^2}{d_{k-j}^2} \int |y \, l(y)| dy \leq C_1 \frac{h^2}{d_{k-j}^2}, \end{aligned}$$

$$(8.29)$$

for all $j \ge 1$ and $k - j \ge n_0$.

We return to the proof of (8.28). For $N \ge 1$, let $Y_{kN} = Y_k I(|Y_k| \le N)$ and $A_{nN} = \sum_{k=1}^n Y_{kN}^2 l[(x_k - x)/h]$. Using (8.4), (8.29) and the independence between Y_k and x_k , we have

$$\begin{split} \mathbb{E}A_{nN}^{2} &= \sum_{k=1}^{n} \sum_{j=1}^{n} \mathbb{E}\Big[Y_{kN} Y_{jN} l[(x_{k} - x)/h] l[(x_{j} - x)/h]\Big] \\ &\leq N^{2} \Big(\sum_{|k-j| \leq n_{0}} \mathbb{E} \left| l[(x_{k} - x)/h] l[(x_{j} - x)/h] \right| \\ &+ 2 \sum_{j=1}^{n} \sum_{k=j+n_{0}}^{n} \mathbb{E}\Big\{ \left| K[(x_{j} - x)/h] \right| \left| \mathbb{E}\big(l[(x_{k} - x)/h] |\mathcal{F}_{j}\big) \right| \Big\} \Big) \\ &\leq CN^{2} \left(h \sum_{|k-j| \leq n_{0}} d_{k}^{-1} + h^{2} \sum_{j=1}^{n} \sum_{k=j+n_{0}}^{n} d_{j}^{-1} d_{k-j}^{-2} \right) \\ &\leq C_{1}N^{2}nh/d_{n} \left(1 + h \sum_{k=1}^{n} d_{k}^{-2} \right), \end{split}$$

i.e. for each $N \ge 1$, $A_{nN} = O_P[(nh/d_n)^{1/2}]$ since $nh^4 \to 0$ implies $h \sum_{k=1}^n d_k^{-2} = o(1)$. This implies (8.28) since, as $N \to \infty$,

$$P(A_n \neq A_{nN}) \leq P\left(\max_{1 \leq k \leq n} |Y_k| \geq N\right) \to 0.$$

The proof of Proposition 4.1 is complete.

Proof of Theorem 4.4. Without loss of generality, assume that $R(\lambda, x) \equiv 0$ in (4.15). The extension to the general situation is standard and involves only routine calculations. Write $\Gamma_n = diag(1, d_n, v(d_{yn}))$, where d_n and d_{yn} are defined as in **A1** and **A2**. Note that

$$\hat{\theta}_n = \left(\sum_{k=1}^n G_k \, G_k^T\right)^{-1} \sum_{k=1}^n z_k \, G_k = \theta + \left(\sum_{k=1}^n G_k \, G_k^T\right)^{-1} \sum_{k=1}^n u_k \, G_k \, G_k^T.$$
(8.30)

It is readily seen by standard arguments that

$$\Gamma_n(\hat{\theta}_n - \theta) = O_P(n^{-1/2}). \tag{8.31}$$

Using (8.31) and recalling (4.14), we have

$$T_n = \int_{-\infty}^{\infty} \left\{ \sum_{k=1}^n K[(x_k - x)/h] \left[u_k + (\theta - \hat{\theta}_n) G_k^T \right] \right\}^2 \pi(x) dx$$

= $T_{1n} + T_{2n} + T_{3n},$ (8.32)

where $T_{1n} = \int_{-\infty}^{\infty} \left\{ \sum_{k=1}^{n} K[(x_k - x)/h] u_k \right\}^2 \pi(x) dx$, $|T_{3n}|^2 \leq 4T_{1n} T_{2n}$ by Hölder's inequality and

$$T_{2n} = \int_{-\infty}^{\infty} \left\{ \sum_{k=1}^{n} K[(x_k - x)/h] \left[(\theta - \hat{\theta}_n) G_k^T \right] \right\}^2 \pi(x) dx$$

$$= O_P(n^{-1}) \int_{-\infty}^{\infty} \left\{ \sum_{k=1}^{n} K[(x_k - x)/h] \Gamma_n^{-1} G_k^T \right\}^2 \pi(x) dx.$$

In terms of (8.32), the result (4.17) will follow if we prove

$$\frac{d_n}{nh} T_{1n} \to_D \quad \tau_0 L_X(1,0) \tag{8.33}$$

and

$$\Delta_n := \left(\frac{d_n}{nh}\right)^2 \int_{-\infty}^{\infty} \left\{ \sum_{k=1}^n K[(x_k - x)/h] \Gamma_n^{-1} G_k^T \right\}^2 \pi(x) dx = O_P(1).$$
(8.34)

The approach to proving (8.33) is the same as that in the proof of Proposition 7.3 of Wang and Phillips (2016) with minor modifications, so the details are omitted. To show (8.34), let $\hat{G}_k = G_k I(|x_k|/d_n \leq N, |y_k|/d_{yn} \leq N)$ and

$$\widehat{\Delta}_n = \left(\frac{d_n}{nh}\right)^2 \int_{-\infty}^{\infty} \left\{ \sum_{k=1}^n K[(x_k - x)/h] \Gamma_n^{-1} \widehat{G}_k^T \right\}^2 \pi(x) dx.$$

Recall that $h(y_k) = v(d_{yn})H(y_k/d_{yn})$ and H(x) is a continuous function. It is readily seen that, for each $N \ge 1$,

$$\widehat{\Delta}_n \leq C_N \left(\frac{d_n}{nh}\right)^2 \int_{-\infty}^{\infty} \left\{ \sum_{k=1}^n K[(x_k - x)/h] \right\}^2 \pi(x) dx = O_P(1),$$

where C_N is a constant dependening only on N and we have used (7.12) with m(x) = 1 in Proposition 7.3 of Wang and Phillips (2016). This implies (8.34) since, by A1 and A2,

$$P(\Delta_n \neq \widehat{\Delta}_n) \leq P(\max_{1 \le k \le n} |x_k| \ge d_n N) + P(\max_{1 \le k \le n} |y_k| \ge d_{yn} N) \to 0,$$

as $N \to \infty$. The proof of Theorem 4.4 is now complete.

Proof of Theorem 4.5. Without loss of generality, assume that $\sigma^2 = 1$ in A4 and $R(\lambda, x) \equiv 0$ in (4.15). As in the proof of Theorem 4.4, by letting $\Gamma_n = diag(1, d_n, v(d_{yn}))$, we have

$$\widetilde{T}_{n} = 2 \sum_{k=2}^{n} u_{k} A_{nk} + 2 (\theta - \hat{\theta}) \sum_{\substack{j,k=1\\j\neq k}}^{n} u_{j} G_{k}^{T} K[(x_{k} - x_{j})/h] \\ + \sum_{\substack{j,k=1\\j\neq k}}^{n} (\theta - \hat{\theta}_{n}) G_{k}^{T} (\theta - \hat{\theta}_{n}) G_{j}^{T} K[(x_{k} - x_{j})/h] \\ = 2 \sum_{k=2}^{n} u_{k} A_{nk} + O_{P}(n^{-1/2}) ||\widetilde{T}_{1n}|| + O_{P}(n^{-1}) \widetilde{T}_{2n}, \qquad (8.35)$$
where $A_{nk} = \sum_{j=1}^{k-1} u_{j} K[(x_{k} - x_{j})/h], \widetilde{T}_{1n} = \sum_{\substack{j,k=1\\j\neq k}}^{n} u_{j} \Gamma_{n}^{-1} G_{k}^{T} K[(x_{k} - x_{j})/h]$ and
$$|\widetilde{T}_{n}| = \sum_{j=1}^{n} U_{j} \Gamma_{n}^{-1} C_{k}^{T} ||| V^{-1} C_{k}^{T} ||| V^{n} G_{k}^{T} K[(x_{k} - x_{j})/h]$$

$$|\widetilde{T}_{2n}| \leq \sum_{\substack{j,k=1\\j\neq k}}^{n} ||\Gamma_n^{-1} G_k^T|| \, ||\Gamma_n^{-1} G_j^T|| \, K\big[(x_k - x_j)/h\big].$$

Similarly, we have

$$\widetilde{\sigma}_{n}^{2} = \sum_{\substack{j,k=1\\j\neq k}}^{n} u_{k}^{2} u_{j}^{2} K^{2} [(x_{k} - x_{j})/h] + 2 \sum_{\substack{j,k=1\\j\neq k}}^{n} (\hat{u}_{k}^{2} - u_{k}^{2}) \hat{u}_{j}^{2} K^{2} [(x_{k} - x_{j})/h]$$

$$:= \widetilde{\sigma}_{1n}^{2} + O(n^{-1/2}) \widetilde{\sigma}_{2n}^{2}, \qquad (8.36)$$

where

Recalling $\Gamma_n^{-1} G_k^T = (1, x_k/d_n, H(y_k/d_{yn}) \text{ and } d_n^2 \asymp n \text{ under } \mathbf{SM}$, we may prove

$$||\widetilde{T}_{1n}|| = O_P(n^{5/4}h^{3/4}), \qquad (8.37)$$

$$\widetilde{T}_{2n} + \widetilde{\sigma}_{2n}^2 = O_P(n^{3/2}h).$$
 (8.38)

To this end, let $\widehat{H}_N(x) = H(x)I(|x| \leq N)$ and $\widehat{G}_k = (1, x_k/d_n, \widehat{H}_N(y_k/d_{yn}))$. Since $\{x_k\}_{k\geq 1}$ is independent of $\{y_k\}_{k\geq 1}$, the same argument as in the proof of Propsoition 6.2 of Wang and Phillips (2012) yields that, for each $N \geq 1$,

$$\begin{split} ||\widehat{T}_{1n}|| &:= ||\sum_{\substack{j,k=1\\j\neq k}}^{n} u_j \Gamma_n^{-1} \widehat{G}_k^T K\big[(x_k - x_j)/h \big] || \\ &\leq C n^{-1/2} ||\sum_{\substack{j,k=1\\j\neq k}}^{n} u_j x_k K\big[(x_k - x_j)/h \big] || + ||\sum_{\substack{j,k=1\\j\neq k}}^{n} u_j \big(1, \widehat{H}_N(y_k/d_{yn}) \big) K\big[(x_k - x_j)/h \big] || \\ &= O_P \big(n^{5/4} h^{3/4} \big). \end{split}$$

This implies (8.37), i.e., $||\tilde{T}_{1n}|| = O_P(n^{5/4}h^{3/4})$, since, by A2,

$$\mathbb{P}(\widetilde{T}_{1n} \neq \widehat{T}_{1n}) \leq \mathbb{P}(\max_{1 \leq k \leq n} |y_k/d_n| \geq N) \to 0,$$

as $(n, N)_{seq} \to \infty$. The proof of (8.38) is similar. In fact, it follows from Proposition 6.1 of Wang and Phillips (2012) that, for each $N \ge 1$,

$$\begin{aligned} ||\widehat{T}_{1n}|| &:= ||\sum_{\substack{j,k=1\\j\neq k}}^{n} ||\Gamma_n^{-1} \widehat{G}_k^T|| \, ||\Gamma_n^{-1} \widehat{G}_j^T|| \, K\big[(x_k - x_j)/h\big]|| \\ &\leq \sum_{\substack{j,k=1\\j\neq k}}^{n} \big(1 + N + |x_k|/\sqrt{n}\big) \, K\big[(x_k - x_j)/h\big] = O_P(n^{3/2}h), \end{aligned}$$

indicating $\widetilde{T}_{2n} = o_P(n^{3/2} h)$. Similarly, we also have $\widetilde{\sigma}_{2n}^2 = O_P(n^{3/2} h)$.

Taking (8.37) - (8.38) into (8.35) and (8.36), we obtain

$$\widetilde{T}_n = 2 \sum_{k=2}^n u_k A_{nk} + O_P[(nh)^{3/4}]$$
(8.39)

and

$$\widetilde{\sigma}_n^2 = \widetilde{\sigma}_{1n}^2 + O_P(n\,h) = 2\sum_{t=2}^n A_{nt}^2 + o_P(n^{3/2}\,h), \tag{8.40}$$

where we have used (3.6) of Wang and Phillips (2012) in the second step of (8.40). Result (4.21) now follows from (8.39)-(8.40) and Theorem 3.3 of Wang and Phillips (2012). \Box

References

- Buchmann, B. and Chan, N. H. (2007). Asymptotic theory of least squares estimators for nearly unstable processes under strong dependence. *The Annals of Statistics*, 35(5):2001 2017.
- Cai, Z., Li, Q., and Park, J. Y. (2009). Functional-coefficient models for nonstationary time series data. *Journal of Econometrics*, 148(2):101–113.
- Fan, J. and Gijbels, I. (1996). Local polynomial modelling and its applications: monographs on statistics and applied probability 66, volume 66. CRC Press.
- Gao, J. and Phillips, P. C. B. (2013). Functional coefficient nonstationary regression. Cowles fundation discussion paper No. 1911.
- Gao, J., Tjstheim, D., and Yin, J. (2012). Model specification between parametric and nonparametric cointegration. *working paper*.
- Hall, P. and Horowitz, J. L. (2005). Nonparametric methods for inference in the presence of instrumental variables. *The Annals of Statistics*, 33(6):2904 2929.
- Härdle, W. and Mammen, E. (1993). Comparing nonparametric versus parametric regression fits. The Annals of Statistics, pages 1926–1947.
- Hirukawa, M. and Sakudo, M. (2018). Functional-coefficient cointegration models in the presence of deterministic trends. *Econometric Reviews*, 37(5):507–533.
- Karlsen, H. A. and Tjstheim, D. (2001). Nonparametric estimation in null recurrent time series. The Annals of Statistics, 29(2):372–416.
- Li, K., Li, D., Liang, Z., and Hsiao, C. (2017). Estimation of semi-varying coefficient models with nonstationary regressors. *Econometric Reviews*, 36(1-3):354–369.
- Liang, H., Shen, Y., and Wang, Q. (2023). Functional-coefficient cointegrating regression with endogeneity. In Yoosoon Chang, Sokbae Lee, J.Isaac Miller (Eds.), Essays in Honor of Joon Y. Park: Econometric Theory, Bingley: Emerald Publishing Limited, pages 372–416.
- Magnus, J. R., Melenberg, B., and Muris, C. (2011). Global warming and local dimming: The statistical evidence. Journal of the American Statistical Association, 106(494):452–464.
- Park, J. Y. and Phillips, P. C. B. (1999). Asymptotics for nonlinear transformations of integrated time series. *Econometric Theory*, 15(3):269298.
- Park, J. Y. and Phillips, P. C. B. (2000). Nonstationary binary choice. *Econometrica*, 68(5):1249– 1280.
- Park, J. Y. and Phillips, P. C. B. (2001). Nonlinear regressions with integrated time series. *Econometrica*, 69(1):117–161.
- Phillips, P. C. B. (1986). Understanding spurious regressions in econometrics. Journal of Econometrics, 33(3):311–340.
- Phillips, P. C. B. (2009). Local limit theory and spurious nonparametric regression. *Econometric Theory*, 25(6):1466–1497.

- Phillips, P. C. B., Leirvik, T., and Storelvmo, T. (2020). Econometric estimates of earths transient climate sensitivity. *Journal of Econometrics*, 214(1):6–32. Annals Issue: Econometric Models of Climate Change.
- Phillips, P. C. B., Li, D., and Gao, J. (2017). Estimating smooth structural change in cointegration models. *Journal of Econometrics*, 196:180–195.
- Phillips, P. C. B. and Solo, V. (1992). Asymptotics for linear processes. *The Annals of Statistics*, 20(2):971–1001.
- Phillips, P. C. B. and Wang, Y. (2022). Functional coefficient panel modeling with communal smoothing covariates. *Journal of Econometrics*, 227(2):371–407.
- Phillips, P. C. B. and Wang, Y. (2023). When bias contributes to variance: True limit theory in functional coefficient cointegrating regression. *Journal of Econometrics*, 232(2):469–489.
- Ptscher, B. M. (2004). Nonlinear functions and convergence to brownian motion: Beyond the continuous mapping theorem. *Econometric Theory*, 20(1):122.
- Storelvmo, T., Heede, U. K., Leirvik, T., Phillips, P. C. B., Arndt, P., and Wild, M. (2018). Lethargic response to aerosol emissions in current climate models. *Geophysical Research Letters*, 45(18):9814–9823.
- Storelvmo, T., Leirvik, T., Lohmann, U., Phillips, P. C. B., and Wild, M. (2016). Disentangling greenhouse warming and aerosol cooling to reveal earths climate sensitivity. *Nature Geoscience*, 9(4):286–289.
- Sun, Y., Cai, Z., and Li, Q. (2013). Semiparametric functional coefficient models with integrated covariates. *Econometric Theory*, 29(03):659–672.
- Tu, Y. and Wang, Y. (2019). Functional coefficient cointegration models subject to timevarying volatility with an application to the purchasing power parity. Oxford Bulletin of Economics and Statistics, 8(6):1401–1423.
- Tu, Y. and Wang, Y. (2020). Adaptive estimation of heteroskedastic functional-coefficient regressions with an application to fiscal policy evaluation on asset markets. *Econometric Reviews*, 39(3):299–318.
- Tu, Y. and Wang, Y. (2022). Spurious functional-coefficient regression models and robust inference with marginal integration. *Journal of Econometrics*, 229(2):396–421.
- Wang, Q. (2014). Martingale limit theorem revisited and nonlinear cointegrating regression. Econometric Theory, 30(3):509–535.
- Wang, Q. (2015). *Limit theorems for nonlinear cointegrating regression*, volume 5. World Scientific.
- Wang, Q., Lin, Y.-X., and Gulati, C. M. (2003). Asymptotics for general fractionally integrated processes with applications to unit root tests. *Econometric Theory*, 19(1):143–164.
- Wang, Q. and Phillips, P. C. B. (2009a). Asymptotic theory for local time density estimation and nonparametric cointegrating regression. *Econometric Theory*, 25(3):710–738.

- Wang, Q. and Phillips, P. C. B. (2009b). Structural nonparametric cointegrating regression. *Econometrica*, 77(6):1901–1948.
- Wang, Q. and Phillips, P. C. B. (2011). Asymptotic theory for zero energy functionals with nonparametric regression applications. *Econometric Theory*, 27(2):235–259.
- Wang, Q. and Phillips, P. C. B. (2012). A specification test for nonlinear nonstationary models. The Annals of Statistics, 40(2):727–758.
- Wang, Q. and Phillips, P. C. B. (2016). Nonparametric cointegrating regression with endogeneity and long memory. *Econometric Theory*, 32(2):359–401.
- Wang, Q. and Phillips, P. C. B. (2022). A general limit theory for nonlinear functionals of nonstationary time series. *Cowles Foundation Discussion Papers.* 2700.
- Wang, Q. and Phillips, P. C. B. (2023). Optimal bandwidth selection in nonlinear cointegrating regression. *Econometric Theory (forthcoming)*.
- Wang, Q., Phillips, P. C. B., and Kasparis, I. (2021). Latent variable nonparametric cointegrating regression. *Econometric Theory*, 37(1):138–168.
- Wild, M. (2012). Enlightening global dimming and brightening. Bulletin of the American Meteorological Society, 93(1):27–37.
- Xiao, Z. (2009). Functional-coefficient cointegration models. *Journal of Econometrics*, 152(2):81–92.
- Yuan, M., Leirvik, T., Storelvmo, T., Phillips, P., Alterskjær, K., and Smith, C. (2022). Highsensitivity earth system models most consistent with observations. In EGU General Assembly Conference Abstracts, pages EGU22–7180.